Evaluation Method for the Maturity Levels of Green and Low-Carbon Emerging Industries

Sun Xudong^{1, 2}, Li Xuesong¹, Zhang Bo^{1, 2}, Peng Suping²

School of Management, China University of Mining & Technology-Beijing, Beijing 100083, China
State Key Laboratory of Coal Resources and Safe Mining, China University of Mining & Technology-Beijing, Beijing 100083, China

Abstract: The next 10 to 15 years will be a key period for China with regard to accelerating the cultivation and development of emerging industries. The development of green and low-carbon industries, an important component in the construction of China's ecological civilization, will face a significant period of opportunity. The developing green and low-carbon industries are represented by emerging energy technologies, energy conservation and environmental protection, and new energy vehicles; there are significant differences in the technical characteristics, scale, and development degree of each sub-sector. Therefore, research on the corresponding maturity evaluation method is urgently needed. This study first summarizes the basic theory and general method for industry maturity evaluation; then, it defines the categories and definitions of green and low-carbon industries, and subsequently, it identifies the characteristics of high-quality development of related industries. A maturity evaluation model and index system of green and low-carbon industries are proposed and an industry maturity levels calculation method is presented. Moreover, application of the maturity evaluation method to green and low-carbon industries is studied using the biomass cogeneration industry as an example. The analysis demonstrates that this industry is relatively mature but the development of market maturity level is slower than the progress of engineering science and technology. Furthermore, we suggest that an annual evaluation mechanism for the maturity level of the green and low-carbon industries should be formed, an authoritative institution for publishing the development information of these industries should be established, and the database construction and objective evaluation of China's emerging industries should be strengthened.

Keywords: green and low-carbon; emerging industry; industry maturity level; emerging energy technology; energy conservation and environment protection; new energy vehicle

1 Introduction

Significant tasks for ecological civilization construction include accelerating the establishment of legal system and policy orientation for green production and consumption; establishing and improving the economic system of green, low-carbon, and circular development; and promoting green and low-carbon factors as drivers for economic growth and the developmental trend of green and low-carbon industries in the new era [1]. During the 13th Five-Year Plan period, the emerging green and low-carbon industries develop rapidly, represented by energy technology, energy conservation, environmental protection, and new energy vehicles [2]. Emerging green and low-carbon industries in China have significant industrial features and varying development maturity, with regard to core technology level, manufacturing capacity, and market and industrial scale [3,4]. Scientific identification of the maturity level of green and low-carbon industries is beneficial for scientifically judging industrial similarities and

Received date: December 30, 2019; Revised date: February 26, 2020

Corresponding author: Zhang Bo, professor of School of Management of China University of Mining & Technology-Beijing. Major research fields include resource management and policy, environment and ecological management; E-mail: zhangbo@cumtb.edu.cn

Funding program: CAE Advisory Project "Research on the Development Strategy of Emerging Industries" (2018-ZD-12); CAE Advisory Project "Research on Hydrogen Energy and Fuel Cell Development Strategy in China" (2019-ZD-3); National Key R & D Plan Project "Coal Gasification Power Generation Technology with near Zero CO₂ Emission" (2017YFB0601900)

Chinese version: Strategic Study of CAE 2020, 22 (2): 098–107

Cited item: Sun Xudong et al. Evaluation Method for the Maturity Levels of Green and Low-Carbon Emerging Industries. *Strategic Study of CAE*, https://doi.org/10.15302/J-SSCAE-2020.02.014

differences, thus providing a decision-making basis for industrial development.

The concept of industry maturity level was first proposed by the Chinese Academy of Engineering in 2015, with regard to emerging industry strategy research, and was used to measure or evaluate the development stage or current life cycle of emerging industries via the construction of an evaluation index system. In 2016, Wang et al. [5] were the first to introduce the concept of market maturity level and establish the maturity evaluation method for emerging industries, based on the technical readiness level [6] and manufacturing readiness level [7]; these provided the theoretical foundation for the maturity evaluation research of emerging industries.

In 2017, Sun et al. [4] applied the maturity level method to the energy industry, distinguished between energy utilization/transformation and traditional industrial manufacturing to redefine the industrial product, and constructed the maturity evaluation index system in energy industries, from multi-technology and multi-product perspectives. In general, the research framework of industry maturity level theory has been formed and the evaluation factors cover three basic aspects: technology, product (manufacturing), and market, with the method being applicable to strategic analysis and evaluation research regarding emerging industry development in all fields [8]. However, due to differences between the fields and industries, this basic research framework lacks the analysis of field characteristics and industry attributes, as well as consideration of the national strategic demand under the new international and regional situations. Development of a general evaluation method for the maturity levels of green and low-carbon industries is urgently needed.

Since the theory and method for evaluating the maturity levels of the relevant green and low-carbon industries are currently required, this study will identify green and low-carbon industry characteristics and combine the industrial developmental trend and new international environment to establish the evaluation method for the maturity levels of green and low-carbon industries, based on basic theory and the common evaluation method of industry maturity level. These methods will then be demonstrated for the example case of the biomass combined heat and power generation industry.

2 Basic theory and method of industry maturity level evaluation

2.1 Basic theory

The common theoretical framework of the industry maturity level evaluation system is shown in Fig.1. The system includes two subsystems, product readiness level (covering technical and manufacturing readiness level) and market maturity level (based on the multi-dimensional evaluation index system). The current evaluation index predominantly used is qualitative grading evaluation [2,4,5]; i.e., a quantitative study of the industry's maturity level via an index score. This evaluation framework can be widely applied to emerging industries and industry maturity level evaluation research in different fields or categories.

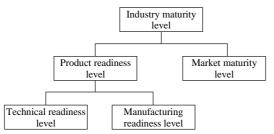


Fig.1. Basic theoretical framework of industry maturity level evaluation system.

Randomness in the selection of the research industry category determines the uncertainty in the core technologies, product, and market division of the industries under the condition of research on various sub-sectors and greatly enhances research complexity. It is difficult to describe the industrial characteristics of different fields with a single technology, product, or market; e.g., the energy field requires multi-technology and a multi-product evaluation system [9]. Therefore, to adapt to industrial development environmental changes and meet different evaluation requirements, proper adjustment/expansion is required, based on this theoretical framework during popularization and application.

2.2 Routine application method

The general operation process for applying the maturity level evaluation method to improve the standard research ability is shown in Fig.2. Determination of evaluation subject and industrial core factors is the major component of

evaluation preparation, which can be further divided into industrial subject definition, core technology and key product identification, and market division.

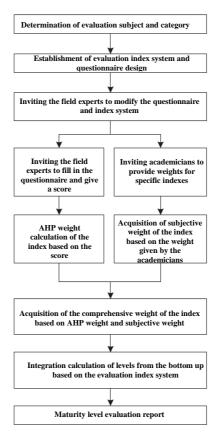


Fig.2. Industry maturity level evaluation process.

Note: AHP refers to analytical hierarchy process.

First, the industrial subject to be evaluated requires determining and the scope and research time of the industry require identifying, based on the research requirements; second, the industrial core technologies and products (facility, equipment, or terminal products and spare parts) are to be determined according to the industrial characteristics and current development status; finally, the market division is to be determined. Each kind of product will be approved for market division and a decision made regarding whether the relevant products will be combined to the same market, as per the competitive relation among the products.

To guarantee the flexible method application, there should only be the necessary links in the evaluation organization process after preparation, including rectifying and improving the maturity level evaluation index system (different sub-layer index can be established based on the characteristics of the sub-sectors), organizing the industry experts to mark the evaluation indexes and weights (several online or telephone questionnaires, and field consultations are available), and producing the report (data verification, statistical analysis, and rationality demonstration).

3 Scope and features of green and low-carbon emerging industries

3.1 Industrial definition

In 2016, *The 13th Five-Year Plan for the Development of Strategic Emerging Industries* was printed by the State Council, which, for the first time, clearly divided green and low-carbon industries into new energy vehicles, new energy, and energy conservation and environmental protection industries. In 2019, the National Development and Reform Commission and other departments co-printed the *Green Industry Guidance Catalogue (2019 Edition)*, which mainly defined energy conservation, clean production, clean energy, and other green industries; it further clarified the industrial boundaries of green and low-carbon industries.

Green and low-carbon emerging industries refer to emerging industries that focus on green and low-carbon technical innovation and application. This industrial category mainly includes emerging energy technology, energy

conservation and environmental protection industries, and emerging industries in the new energy vehicle field [1]. The classification and categorization of green and low-carbon industries are shown in Table 1.

Sub-area	Sub-sector		
Emerging energy technology	Clean and efficient coal utilization industry, unconventional oil and gas industry, energy internet and comprehensive energy service industry, nuclear energy industry, renewable energy industry, etc.		
Energy conservation and environmental protection	Energy conservation industry, environmental protection industry, resource recycling industry, etc.		
New energy vehicle	Battery electric vehicle industry, plug-in hybrid electric vehicle industry, fuel cell vehicle industry, etc.		

Table 1. Classification and categorization of green and low-carbon industries.

3.2 Industrial high-quality development features

According to the developmental trend of the global energy revolution and the green transformation of China's industries, attention to construction of the ecological civilization, coping with climate change, and the development of green and low-carbon emerging industries meet the high-quality development requirements of emerging energy technology, energy conservation and environmental protection, and the automobile industry in the new era.

"Green" in green and low-carbon technology refers to the clean processes of resource exploitation/production, utilization, and transformation to consumption and application. Utilization of clean energy, realization of clean development, and utilization of resources are some of the core targets in addressing environment pollution and further developing the emerging green and low-carbon industries. Efficiency of this technology represents the high-quality development demands of emerging industries. Improving the development and utilization efficiency of energy, mining, and other resources, reducing resource waste, and resolving the curtailment of hydro, wind and photovoltaic power remain significant development goals for green and low-carbon industries. Low-carbon, technologies have been a key task in the emerging industry fields, e.g., developing nuclear energy, renewable energy, hydrogen energy, fuel cell, and other zero-carbon new energy industries at the supply side; promoting carbon capture, utilization and storage (CCUS) technology, energy conservation and emission reduction technology, and electrical vehicles at the application or consumption side.

China has established the largest green coal power system in the world, as well as the largest new energy power generation scale and annual installed capacity. The proportion of clean energy consumption has risen continuously. In 2018, 80 % of coal power generating units obtained super-low emissions and the power supply coal consumption for thermal power generating units of 6000 kW and above fell to 308 g/kW·h; simultaneously, the consumption of clean energies, e.g., natural gas, hydropower, nuclear power, and wind power, accounted for 22 % of the total energy consumption [10]. During the 13th Five-Year Plan period, the energy conservation and environmental protection industry developed rapidly and its industrial scale, industrial structure, technical level, and marketization degree witnessed significant improvements. The energy conservation and environmental protection industry has become the industrial system with essentially complete industrial categories and a specific economic scale [1]. It has also obtained several achievements in industrial development mode innovation; system mechanism innovation; and technical research and development. In 2018, the production scale and sales volume of new energy vehicles in China reached 1.27 million and 1.256 million, respectively, with an inventory of almost 3 million. China has become the country with the fastest development, highest yield, and largest inventory of new energy vehicles [3].

With changing levels of international cooperation, an independent and controllable core technology and safe industrial chain have become a common demand for emerging industries in various fields in China. In the new era, emerging energy technologies, energy conservation and environmental protection, new energy vehicles, and other emerging industries are not only faced with production safety challenges but the challenges of supply safety of core equipment, key materials, spare parts, industrial technology system safety, and other generalized safety issues.

4 Maturity evaluation model and index system of green and low-carbon industries

4.1 Construction principle of evaluation index

4.1.1 Uniformity and succession

To realize the unified standards of industry maturity level evaluation, an extended research is applied in this study

and the grading and evaluation standards in paper [4] are referred to for the technical and manufacturing readiness level index.

4.1.2 Highlighting green and low-carbon features

The common features of high-quality developments in green and low-carbon industries should be fully identified and subsequently combined with the development targets and key tasks of green and low-carbon industries; the maturity level index system can then be extended and improved based on the characteristics of green and low-carbon industries and industrial development demand in the new era.

4.1.3 Whole industrial process analysis

To further promote the applicability of industrial evaluation in non-manufacturing industries, the index construction in this paper is based on the perspective of the entire industrial process; e.g., the definition of the product is not limited to the industrial terminal products or core spare parts and the device/equipment and core spare parts used for manufacturing or production in the entire industrial chain are also included in the core products of the industry.

4.2 Evaluation index system

4.2.1 Structure of index system and maturity level classification

The hierarchical structure of a green and low-carbon industry maturity level evaluation index system is shown in Fig.3. It includes three evaluation sub-systems (product, market, and high-quality developments) and is the extension of the basic theoretical framework (Fig.1). In this structure, the multi-technology, multi-product, and multi-market classification method is applied to the product and market evaluation system [9]. The high-quality development maturity level is a new index based on the development characteristics of green and low-carbon industries, consisting of industrial cleanliness, high-efficiency, low-carbon, and safety multi-layer evaluation index systems.

The maturity level classification scheme in this paper is different from the life cycle development description (infant, cultivation, development, and maturity) presented in paper [5] and adopts a more common description of maturity levels (fully mature, mature, less mature, and immature); this is more suitable for the classification of the sub-layer evaluation indexes and scoring by experts.

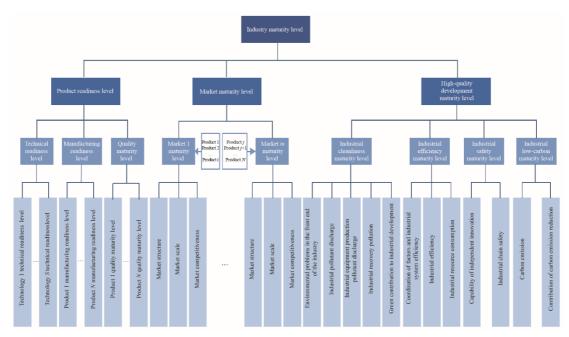


Fig. 3. Evaluation index system for the maturity level of green and low-carbon industries.

4.2.2 Product readiness level index and evaluation criteria

Product readiness level (PRL) is the evaluation result composition for the technology, manufacturing, and product quality maturity levels, which not only displays the maturity performance of detailed products but requires consideration of the general technology and manufacturing condition of the industry. The technical readiness level (TRL) is a measurement of the technological research and development maturity level. Manufacturing readiness

level (MRL) is used to weigh the manufacturing capacity of the products, equipment, or devices (including spare parts) of the industrial terminal or intermediate link. According to the setting of TRL 9 and MRL 10 by the US Department of Defense and the detailed level evaluation criteria reference given in [4], the corresponding relation between TRL and MRL and the maturity level description is shown in Table 2.

Quality maturity level (QML) is the comprehensive quality evaluation of the product, involving quality and function, application, and after-sales service. The detailed evaluation method is shown in Table 3.

Maturity level	Technical readiness level	Manufacturing readiness level
Immature	TRL1	MRL1
	TRL2	MRL2
	TRL3	MRL3
	TRL4	MRL4
	TRL5	MRL5
	TRL6	MRL6
Less mature	TRL7	MRL7
	_	MRL8
Mature	TRL8	MRL9
Fully mature	TRL9	MRL10

Table 2. Integration rules for technical readiness and manufacturing readiness levels.

Table 3. Quality maturity level index system.

Name of index	Index description	
Product quality	Evaluating the functional parameter realization condition of the product and the product qualification ratio	
Reliability of product use	Evaluating the product failure rate, service life, stability in use and other comprehensive performances of the product	
After-sales service	Repair, technological upgrading, and other after-sales service qualities	

4.2.3 Market maturity level

Market maturity level (MML) indicates the market segment division based on the products that have competitive relations. Taking the market segments as the evaluation subject, it comprehensively measures the development level of each market segment from scale, structure, and competitiveness. The detailed index system is shown in Table 4.

Fable 4. Maturit	y level index	system in	the sub-sectors.
------------------	---------------	-----------	------------------

Name of index	Indexes of subclass	Index description
Market structure	Technical barrier Market share	The development degree of market and technical barriers for the industrial core products Market share and the growth among the similar competitive products
Market scale	Scale of income Scale of employees	Development stage, scale of income, and the stability of the investment of core product projects Scale of employees and the stability of the core product enterprises
Market competitiveness	Domestic competitiveness	The competitiveness among the similar domestic markets and the stable development degree
	International competitiveness	Competitive capacity of domestic and international markets and the stable development degree

4.2.4 High-quality development maturity level evaluation

High-quality development maturity level evaluation includes four dimensions; cleanliness, efficiency, lowcarbon, and safety. The detailed evaluation index system is shown in Table 5. The industrial cleanliness maturity level (CML) is used to measure the development situation of industrial green production from the perspective of the entire industrial chain and covers evaluation of the entire industrial process, including the clean manufacturing of equipment in the front end of the industrial chain and equipment waste in the back end. Industrial efficiency maturity level (EML) refers to the evaluation of industrial production, resource consumption (as well as utilization, and transformation efficiency), coordination of industrial factors, and the industrial system's efficiency. The industrial safety maturity level (SML) is a comprehensive measurement of the independent and controllable core industrial technologies and the industrial chain safety degree, including the industrial production and supply safety, export safety, and the generalized safety concepts of scientific and technological innovation and industrial systems. Industrial low-carbon maturity level (LML) is a comprehensive evaluation of increased carbon dioxide emissions and the contribution of carbon dioxide emission reduction from the perspective of the entire industrial chain process.

Secondary level index		Sub-layer index	Index description (sub-layer indexes can be adjusted as appropriate)	
Industrial cleanlinessCleanliness of resource exploitation link in the front end of the industry Cleanliness of core equipment manufacturing link		ý	Disposal of environmental pollutants produced during the resource exploitation process in the front end of the industry Pollutant discharge and environmental impact during the equipment (device)	
	Cleanliness of ind	ustrial production and operation link	manufacturing process in the front end of the industry Pollutant discharge and environmental impact during the industrial production and operation process (including the construction period)	
	Cleanliness of the	equipment scrapping link	Impact of the scrapping of relevant buildings and equipment (devices) on the environment	
	Green Contributio	n to industrial development	Comprehensive consideration of the contribution of industrial development to the use of new energies, the improvement of eco-environment and the regional green economy	
Industrial efficiency maturity level	Coordination of fa	actors and the industrial system	Assessing the coordinated mechanism between finance, talent, technology and other factors within the industry and the integrated efficiency of coordinated innovation for the industrial system	
	Production efficie	ncy	Evaluating the production, utilization, or transformation efficiency of main products according to the industrial situation	
	Industrial resource	e consumption	Analyzing the consumption efficiency of the main resources according to the industrial situation	
Industrial safety maturity level	Scientific and technological innovation safety	Core capacity of independent innovation	Comprehensive evaluation of the independent research and development capacity, independent controllable degree, internationally technical advanced level and other independent innovation capacities and the degree of dependence for the core technologies in the industry	
		Independent scientific and technological innovation eco- environment	Scientific and technological innovation mechanism, talent motivation, protection of property rights and other innovative eco-environment construction factors	
		Capacity of innovative achievement transformation	Transformation capacity from innovative research achievements in the industry to the real achievements	
	Industrial chain safety	Production and operation safety Production and input safety	Safety in the production manufacturing process The safety and stability of production raw materials (basic materials and raw	
		Core control force and import dependence of the industrial chain	materials), technologies, patents, and software application The import dependence of core equipment (device, software, etc.) in the industrial chain, and the control force and power of discourse for developing the production and product criteria in the industry	
		Sales export dependence of the industrial chain	The external dependence of industrial core equipment (device) during the sales process	
Industrial low-carbon maturity level	Carbon emission	Carbon emission of production and operation Non-operational carbon increment of the industrial chain	Describing the carbon dioxide emission during the energy production and utilization or transformation process The production of carbon dioxide during the equipment production or construction process in the front end of the entire industrial chain	
	Contribution of carbon emission reduction	Industrial carbon emission reduction	The industrial carbon dioxide emission reduction effect during the research period and the contribution of carbon emission reduction with the replacement of fossil energy (measurement of emission reduction)	

Table 5. Evaluation index system for the industrial high-quality development maturity level.

4.3 Calculation of industry maturity levels

The comprehensive weight and fuzzy comprehensive evaluation methods were applied in the level calculation model constructed in this study and the comprehensive weight method, combining the analytical hierarchy process (AHP) and subjective weight, was adopted for the weight calculation. First, the technical and enterprise experts within the industry constitute the field experts who will mark the questionnaires; the experts will then compare the degrees of importance of indexes from a professional perspective and use the AHP method to calculate the weights of the indexes. The field experts will then determine the subjective weight of the indexes from strategic and macroscopic perspectives. Finally, the weighted calculation of the comprehensive weight based on the AHP and subjective weight will be implemented.

To efficiently use the index score information provided by the experts, the fuzzy comprehensive evaluation method has been introduced in this study; i.e., determining the classification membership degree of evaluation indexes in accordance with the statistical distribution of score results. The multi-level composition of membership matrix and weight vector from the bottom up is utilized to comprehensively evaluate the industry maturity level. The composite process of industry maturity levels is shown in Fig.4.

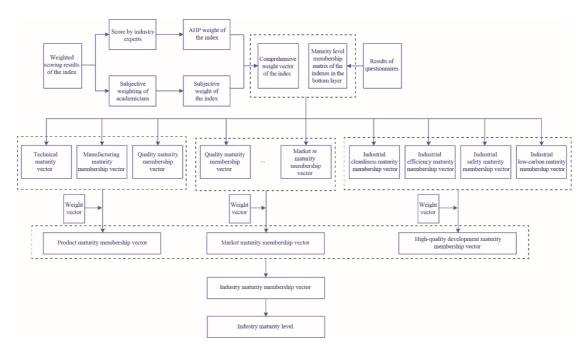


Fig. 4. Schematic diagram of the composite process for the industry maturity levels.

4.3.1 Determination of AHP index weight

(1) Score by expert to construct the judgment matrix $A_{n \times n}$

The expert group with k ($k \ge 10$) field experts uses a 1–9 scale method, gives scores based on the comparison of important degrees among the technologies, products, or indexes in various layers, and obtain the judgment matrix $A_{n \times n}$, where *n* refers to the number of indexes in the judgment matrix.

(2) Single hierarchical arrangement and weight calculation

As for any judgment matrix A, where the calculation meets the characteristic root and the characteristic vector of $AW = \lambda_{max}W$, the corresponding characteristic vector of the greatest eigenvalue $W_i = (w_1, w_2, ..., w_n)^T$ is the AHP weight.

4.3.2 Score by subjective weight

The comprehensive industrial expert team, consisting of p ($p \ge 5$) industry experts from enterprises, research institutes, and the government, conduct the subjective assignment for the product, market, and high-quality development maturity level indexes (3 first level indexes) from strategic and macroscopic perspectives.

4.3.3 Comprehensive weight calculation

The AHP and subjective weight of the experts are modified and composed. The calculation formula for comprehensive weight is as follows:

$$\overline{W}_{i} = \frac{W_{i} \cdot W_{i}^{\lambda}}{\sum_{i=1}^{n} W_{i} \cdot W_{i}^{\lambda}} (i = 1, 2, ..., n)$$
(1)

where w_i indicates the weight calculated via the AHP method and W_i^{λ} indicates the subjective weight of the index.

4.3.4 Determination of membership matrix

The membership degree evaluation of the language level for the index maturity is determined based on the level distribution of scores by experts. With the manufacturing maturity index as an example, the membership degree at level *j* is as follows:

$$RMRL_i = MRL_i / k \tag{2}$$

where k ($k \ge 10$) indicates the total number of experts in the field expert group and MRL_j indicates the number of experts at level *j*.

To simplify the description, the membership degree scores for the index maturity of each single layer is recorded in matrix form; e.g., in the case of N kinds of products, the membership matrix for MRL 10 can be described as:

$$RMRL_{N\times10}^{*} = \begin{pmatrix} RMRL_{1,1}^{*} & RMRL_{1,2}^{*} & L & RMRL_{1,10}^{*} \\ RMRL_{2,1}^{*} & RMRL_{2,2}^{*} & L & RMRL_{2,10}^{*} \\ M & M & O & M \\ RMRL_{N,1}^{*} & RMRL_{N,2}^{*} & L & RMRL_{N,10}^{*} \end{pmatrix}$$
(3)

where $RMRL_{ij}^*$ indicates the membership degree of MRL *j* for the *i*-th kind of product.

Similarly, the membership matrix of technical readiness level $\mathbf{RTRL}_{s\times9}^*$ and the membership matrix of quality maturity level $\mathbf{RQML}_{N\times4}$ can be realized.

4.3.5 Composition of product readiness levels

In paper [4], fuzzy composition is applied for the sub-layer indexes and the following membership vector of MRL 10 can be obtained:

$$RMRL = W^{MRL} \otimes RTRL^*_{N \times 10} \tag{4}$$

where $W^{MRL} = (W_1^{MRL}, W_2^{MRL}, ..., W_N^{MRL})$ indicates the weight vector for *N* products (determined via the AHP method). \otimes indicates the composition operator of fuzzy comprehensive evaluation (\land , \lor).

Similarly, the membership vector of technical readiness level at level 9 **RTRL** can be achieved. The technical and manufacturing readiness levels are integrated from level 9 and 10 to level 4 and recorded as matrix **RTRL**⁴ and **RMRL**⁴, based on the level integration relationship in Table 2.

The composition of technical, manufacturing, and quality maturity indexes leads to the membership vector of product maturity:

$$RPRL = W^{PRL} \otimes \begin{pmatrix} RTRL^4 \\ RMRL^4 \\ RQML \end{pmatrix}$$
(5)

where $W^{PRL} = (W_1^{PRL}, W_2^{PRL}, W_3^{PRL})$ indicates the comprehensive weight vector of technical, manufacturing, and quality maturity indexes.

4.3.6 Composition of market maturity levels

The above operations result in the composition of maturity levels for multiple market segments and the MML membership vector can be recorded as **RMML** (the maturity level of each market segment can be reached through composition operation, according to Table 4).

4.3.7 Composition of high-quality development maturity levels

Four secondary level indexes of the high-quality development maturity level have evaluation index systems of each sub-layer (Table 5). Compositional operation of the evaluation index systems of each sub-layer from the bottom up can result in the membership vectors of indexes of industrial cleanliness, industrial efficiency, industrial safety, and industrial low-carbon maturity levels; recorded as **RCML**, **REML**, **RSML**, and **RLML**. Further composition

of the above matrixes can lead to the membership vector of the high-quality development maturity level:

$$RQDML = W^{QDML} \otimes \begin{pmatrix} RCML \\ REML \\ RSML \\ RLML \end{pmatrix}$$
(6)

where $W_{2}^{QDML} = (W_{1}^{QDML}, W_{2}^{QDML}, W_{3}^{QDML}, W_{4}^{QDML})$ indicates the comprehensive weight vector of the indexes of industrial cleanliness, industrial efficiency, industrial safety, and industrial low-carbon maturity levels.

4.3.8 Composition of industry maturity levels

According to the above integration results, the final membership vector of industry maturity level is obtained through composition, as follows:

$$RIML = W^{IML} \otimes \begin{pmatrix} RPRL \\ RMML \\ RQDML \end{pmatrix}$$
(7)

where $W^{IML} = (W_1^{IML}, W_2^{IML}, W_3^{IML})$ indicates the comprehensive weight vector of indexes of product, market, and high-quality development maturity levels.

According to the maximum membership principle, the industry maturity level is as follows:

$$IML = \left\{ i \left| \max_{i} \left(RIML \right) \right\}$$
(8)

where *i* indicates the membership level of industry maturity with $1 \le i \le 4$.

5 Maturity level evaluation of the biomass combined heat and power generation industry, as a green and low-carbon industry example

Biomass combined heat and power generation refers to the process of simultaneously generating power and useful heat via direct combustion, mixed combustion with coal, and vaporizing combustion, with biomass as the fuel. Thirteen biomass experts were invited to form the field expert group and conduct the case evaluation. Four key technologies and three core products in the industry were determined by the expert group through on-site consultation (Table 6) and the high-quality development index system, applicable to the biomass combined heat and power generation industry, was established (Table 7).

Based on the maximum membership principle, the biomass gasification technology and combined heat and power generation technology were simplified to TRL9; the biomass gas purification technology as well as biomass gasification gas and mixed coal combustion technology to TRL7. With regard to MRL, the biomass gasification gas and mixed coal combustion integration equipment, and low heat value biomass gas generating set reached MRL9; that of biomass gasification integration equipment reached MRL7. The quality maturity levels of the three products were less mature.

No.	Technology	Product
1	Biomass gasification technology	Biomass gasification integration equipment
2	Biomass gas purification technology	Biomass gasification gas and the mixed coal combustion integration equipment
3	Biomass gasification gas and the mixed coal combustion technology	Low heat value biomass gas generating set
4	Combined heat and power generation technology	_

Table 6. Major technologies and products of the industries to be evaluated.

Table 8 presents the comprehensive weight, based on the partial indexes of the AHP and subjective weighting. The weight calculation and integration process of maturity levels are not detailed here; the final results are shown in Fig. 5. In summary, the industry maturity level of biomass combined heat and power generation industry is mature and its technology, manufacturing, and industry high-quality development maturity levels are similar to that of the

industry as a whole. Nevertheless, its market readiness level is less mature, and its market development is lagging behind the advancement of engineering science and technology.

Table 7. Evaluation index system of high-quality development maturity level for the biomass combined heat and power	
generation industry.	

Secondary level index	Sub-layer index	Evaluation index
Industrial cleanliness	Cleanliness of the front end of the industry	Impact of biomass collection on the air quality
maturity level	Cleanliness of core equipment manufacturing link	Discharge amount of waste water Exhaust emission Discharge amount of solid waste
	Cleanliness of industrial production and operation link	Impact of biomass combined heat and power generation operation on the air quality
	Cleanliness of the equipment scrapping link	Scrap recycling rate
	Green contribution to industrial development	New energy development contribution Improvement of eco-environment Regional green economy
Industrial efficiency maturity level	Coordination of the factors and the industrial system efficiency	Industrial system efficiency Coordination of industrial factors
	Production efficiency	Power generation ratio Waste heat utilization rate
	Industrial resource consumption	Comprehensive energy consumption amount Consumption amount of water resources Occupation of land resources
Industrial safety maturity level	Scientific and technological innovation safety	Core capacity of independent innovation Independent scientific and technological innovation eco-environment Transformation capacity of innovative achievements
	Industrial chain safety	Production operation safety Production input safety Core control force and import dependence of the industrial chain Sales export dependence of the industrial chain
Industrial low-carbon maturity level	Carbon emission	Carbon emission of production and operation Non-operational carbon increment of the industrial chain
	Contribution of carbon emission reduction	Industrial carbon emission reduction

Table	8.	Maior	index	weight.
Labie	ч.	major	mach	weight.

Name of index	Weight vector	
W ^{IML}	(0.04, 0.25, 0.71)	
W ^{PRL}	(0.43, 0.14, 0.43)	
W ^{TRL}	(0.47, 0.28, 0.12, 0.12)	
W ^{MRL}	(0.43, 0.14, 0.43)	
WQDML	(0.12, 0.34, 0.35, 0.37)	

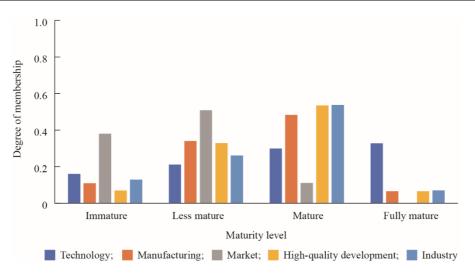


Fig. 5. Comprehensive evaluation results of industry maturity level.

6 Conclusion

The development of China's emerging green and low-carbon strategic industries is faced with novel opportunities and challenges under the current circumstances. Accelerating the construction of a green and low-carbon industry system will result in the birth of new sunrise industries and a new economic growth point. This paper has summarized the basic theoretical framework for evaluating the industry maturity level and proposed a common process for popularization and application. Meanwhile, the high-quality development maturity index system has been extended, based on identification of the development characteristics of green and low-carbon industries. The comprehensive weight and fuzzy comprehensive evaluation methods have subsequently been applied to establish the maturity evaluation model of green and low-carbon industries and the evaluation process has been demonstrated for the biomass combined heat and power generation industry.

This research is applicable to sub-sectors in the green and low-carbon field or emerging industries in other fields. In addition, the application of the maturity level evaluation method for green and low-carbon industries in strategic research requires further improvement of the evaluation system and enhanced database construction for the evaluation of organizations and industries.

(1) Constructing the annual evaluation mechanism for the maturity level of green and low-carbon industries; this is needed to promote the practice and application of the industry maturity method in consulting projects and industrial reports and identify the annual development data characteristics of green and low-carbon industries in China via the maturity level method.

(2) Constructing an authoritative news agency for information regarding the development of green and lowcarbon industries; this is needed to accelerate the cultivation of a batch of strategic consulting and research personnel in energy, energy conservation and environmental protection, and new energy vehicle fields; form the research team or unit with global influence and authority of industrial evaluation; and realize the scientific and independent evaluation of China's green and low-carbon industries.

(3) Strengthening the database construction of emerging industries in China and the objective industry evaluation; this is required to implement dynamic management for the evaluation index system and the industrial database of emerging industries' maturity levels in China. Furthermore, the smart data collection mechanism should be established and green and low-carbon industry enterprises should be included in the industrial category. Big data information technology is applied to industrial data processing to realize the automatic collection of enterprise information, reduce the subjective evaluation information of the industry, and promote the construction of objective evaluation systems based on real enterprise data.

Acknowledgements

The support and help from the following project team members were invaluable in the preparation of this paper: Wang Wen, Su Gang, Kong Fantai, Feng Yu, Zhao Peirong, Liu Hongguang, Zhou Jie, He Yujiang, Zhang Jianhan, Cheng Jian, Wang Wenwei, Zhang Tingting, and Chen Xiaohui.

References

- Chinese Academy of Science and Technology for Development. China's emerging industries development report in 2019 [M]. Beijing: China Science Publishing & Media Ltd., 2018. Chinese.
- [2] Peng S P. Study on major action plans for strategic emerging industries of new energy technologies [M]. Beijing: China Science Publishing & Media Ltd., 2018. Chinese.
- [3] Chinese Academy of Science and Technology for Development. China's emerging industries development report in 2020 [M]. Beijing: China Science Publishing & Media Ltd., 2019. Chinese.
- [4] Sun X D, Zhang B, Ge H Z. Theoretical evaluation model of the energy industry maturity levels [J]. China Mining Magazine, 2017, 26(10): 65–69. Chinese.
- [5] Wang L H, Tu H L, Wang K S, et al. Assessment of industry maturity levels: Research and practice [J]. Strategic Study of CAE, 2016, 18(4): 9–17. Chinese.
- [6] Li D, Wang K S, Ma K. Review of evaluation methods for technology maturity [J]. Scientific Decision Making, 2012 (11): 85– 94. Chinese.
- [7] Ma K, Wang K S, Liu Y, et al. Manufacturing maturity and its application in China's aerospace research [J]. Spacecraft Engineering, 2014, 23(2): 132–137. Chinese.
- [8] Wang L H, Zhong Z H, Wu H Q, et al. Study on major action plans for the development of strategic emerging industries [M]. Beijing: China Science Publishing & Media Ltd., 2018. Chinese.
- [9] Sun X D, Jia X F, Rong Y F. Maturity evaluation in China's low carbon energy industry [J]. Energy Procedia, 2018 (152): 709–714.
- [10] Electrical Planning and Design Institute. China energy development report 2018 [R]. Beijing: Electrical Planning and Design Institute, 2018. Chinese.