Research Robotics—Article

Decentralized Searching of Multiple Unknown and Transient Radio Sources with Paired Robots

Chang-Young Kim¹, Dezhen Song^{2*}, Jingang Yi³, Xinyu Wu⁴

ABSTRACT In this paper, we develop a decentralized algorithm to coordinate a group of mobile robots to search for unknown and transient radio sources. In addition to limited mobility and ranges of communication and sensing, the robot team has to deal with challenges from signal source anonymity, short transmission duration, and variable transmission power. We propose a two-step approach: First, we decentralize belief functions that robots use to track source locations using checkpoint-based synchronization, and second, we propose a decentralized planning strategy to coordinate robots to ensure the existence of checkpoints. We analyze memory usage, data amount in communication, and searching time for the proposed algorithm. We have implemented the proposed algorithm and compared it with two heuristics. The experimental results show that our algorithm successfully trades a modest amount of memory for the fastest searching time among the three methods.

KEYWORDS wireless localization, networked robots, transient targets

1 Introduction

The fast development of wireless sensor network (WSN) technology provides excellent tools to collect information. However, WSNs can also be a significant threat to our security and privacy (e.g., an enemy may deploy a sensor field to detect troop movements). The large number of miniature sensors in a large field makes it difficult to manually search and neutralize the sensors. We are developing algorithms to enable a team of mobile robots to perform the task. In this "robot network" vs. "sensor network" setup, each party has its own advantages and limitations. Robots have mobility while sensors do not. Robots know their own locations and received signal strength (RSS) readings. However, robots cannot decode the protocol of the sensor network and have to treat sensors as plain radio sources. Therefore, signal ano-

nymity, short transmission duration, variable transmission power, and the unknown source number challenge robots, in addition to communication and sensing range constraints.

Building on our prior work, we propose a two-step approach: First, we decentralize belief functions that robots use to track source locations using checkpoint-based synchronization; and second, we propose a decentralized planning strategy to coordinate robots to ensure the existence of checkpoints.

We formally show that our planning algorithm ensures the decentralized belief functions to be synchronized periodically with explicit analysis on memory and communication requirements. Furthermore, the expected searching time of our algorithm is insensitive to the number of radio sources. We have implemented the proposed algorithm and compared it with two heuristics in a simulation based on real sensory data. The experimental results show that our algorithm successfully trades a modest amount of memory for the fastest searching time among the three methods.

2 Related work

Searching for multiple transient radio sources relates to radio frequency (RF)-based localization and multi-robot motion estimation and planning.

The recent development of RF-based localization can be viewed as the localization of "friendly" radio sources, because researchers either assume that an individual radio source continuously transmits radio signals (similar to a lighthouse) [1, 2], or assume that robots/receivers are a part of the network and understand the detailed packet information [3, 4]. However, such information is not always available for an unknown network. When signal sources are not cooperative, RSS readings are the primary information for localization because RSS attenuates over distance. When signal transmission power at the source is not available, ratios between RSS readings from dislocated listeners [5, 6] or an antenna array [7]

¹ Kespry, Inc., Menlo Park, CA 94025, USA; ² CSE Department, Texas A&M University, College Station, TX 77843, USA; ³ MAE Department, Rutgers University, Piscataway, NJ 08854, USA; ⁴ Shenzhen Institute of Advanced Technology, Chinese Academy of Science, Shenzhen 518055, China

* Correspondence author. E-mail: dzsong@cse.tamu.edu

© The Author(s) 2015. Published by Engineering Sciences Press. This is an open access article under the CC BY license (http://creativecommons.org/licenses/by/4.0/)

Received 9 March 2015; received in revised form 20 March 2015; accepted 25 March 2015

have been proven to be effective in obtaining bearing and/or range readings.

In the area of multi-robot research, decentralized estimation of robot positions and poses has recently gained considerable attention. Durrant-Whyte [8] developed the decentralized estimation technology based on the distributed Kalman filter framework. Leung et al. [9] also tackled the decentralized multi-robot localization problem by a concept of checkpoints, which represent delayed synchronization of observation after exchanges of observations between robots. Researchers extend the concept to the decentralized information transfer scheme [10] based on communication constraints. Our problem is similar in the way that we can benefit from the range and heading sensory models, but it is different in that we focus on estimating the positions of the positions of transient targets instead of the positions of robots themselves.

Also in multi-robot research, Pereira et al. [11] proposed decentralized planning under sensing and communication constraints while keeping connectivity with neighbors. By using decentralized multi-robots, Bhadauria et al. [12] addressed the data gathering problem (DGP) in which multiple robots gather information from deployed sensor networks. In this work, they formulated the DGP as traveling salesperson problem (TSP) instances, and proposed two sub tour plans. One tour is a counterclockwise tour, and the other is a clockwise tour, to ensure that the two tours cover all deployed sensor nodes. Another aspect of decentralized planning is synchronization. Martinez et al. [13, 14] analyzed the motion synchronization of decentralized multi-robots, introducing a network of locally connected agents on the tour using the agree-and-pursue algorithm. These works on communication and sensing constraints inspire our work. Unlike the popular pursuit-evasion game, the radio sources in our problem do not move. However, the stationary nodes do not make the problem simpler, because the radio sources are transient and can vary transmission power, which leads to a different type of problem.

Our group studies the transient radio source searching problem under different setups and constraints [15, 16]. The most relevant prior work is the Bayesian localization scheme proposed in Refs. [17, 18] for using a single robot and its extension to multiple robots [19, 20]. This paper builds on a previous conference version [21], and differs from existing searching methods by decentralizing belief functions and proposing a new decentralized planning algorithm.

3 Problem definition

Our problem setup and assumptions are:

- (1) Robots and radio sources reside in an open 2D space.
- (2) Each robot has a limited communication range and a limited sensing range.
- (3) Each robot knows its position using the global positioning system (GPS). GPS clocks also provide accurate time for the purpose of synchronization.
- (4) Transmission powers of radio sources are unknown to robots and may change from time to time. However, locations of radio sources do not change.

For the new decentralized approach, we will follow the same problem definition in the corresponding centralized versions [17–20], where the searching problem is partitioned into two sub problems:

Definition 1 (sensing problem): Given the RSS readings and corresponding locations from robots, update robot belief functions for radio source locations.

Definition 2 (planning problem): Given the belief functions, plan robot trajectories to increase searching efficiency. We will concretely define the belief functions in detail later in the paper. This is a Monte Carlo type algorithmic approach, with the following stopping time for radio source detection, and searching condition: A radio source is considered as found if the belief function is bigger than a preset threshold p_i .

Now let us begin with the sensing problem.

4 Decentralized belief functions

Belief functions track the radio source distribution based on RSS readings and robot locations. They are usually built on a Bayesian framework and antenna models to allow incremental update. In our previous work [17, 19, 20] on the centralized localization of transient and unknown radio sources, we proposed a spatial temporal occupancy grid (SPOG) as the robots' common belief functions. Let us review it first and then we will decentralize SPOG.

4.1 A brief review of SPOG

SPOG partitions the searching region into small and equalsized grid cells. Define $i \in N$ as the cell index variable where N: = {1, ..., n} is the grid cell index set and *n* is the total number of cells. SPOG tracks two types of probabilistic events: C_i represents the event that cell *i* contains a radio source, and C_i^1 represents the event that cell *i* is the active source when a transmission is detected. C_i^1 actually reflects the relative transmission rates among multiple sources, which is a temporal dimension signature. Define P(C) as the probability for event *C*. $P(C_i)$ and $P(C_i^1)$ characterize spatiotemporal behaviors of transient radio sources.

Let $l \in M$: = {1, ..., m} be the robot index variable, where *m* is the total number of robots and *M* is the robot index set. Note that *m* is always an even number since we will pair robots up later. Discrete time *k*, or the corresponding continuous time t^k , refers to each moment when a transmission is detected by robots. Let $x_l^k := [x_l^k, y_l^k]^T$ be the location of robot *l* at time *k* and $X^k := [x_1^k, ..., x_m^k]^T$ be a set of all robot locations at time k. Let the discrete random variable \widetilde{Z}_{l}^{k} be the RSS reading of the *l*-th robot at time *k*. Define $\widetilde{\mathbf{Z}}^k$: = $[\widetilde{Z}_1^k, ...,$ $\widetilde{Z}_m^{\ k}]^{\mathrm{T}}$ as a discrete random vector of all the RSS readings at time k and let \tilde{z}^k : = $[\tilde{z}_1^k, ..., \tilde{z}_m^k]^T$ be corresponding values. As a convention, we use lower cases of random variables or vectors to denote their values. Define $\mathcal{Z}^{1:k} = [\tilde{z}^1, ..., \tilde{z}^k]^T$ as the set of all RSSs sensed from the beginning of the searching to t^k . Define $P(C_i | \mathcal{Z}^{1:k})$ as the conditional probability that cell *i* contains at least one radio source, given $Z^{1:k}$. Similarly, we define $P(C_i | Z^{1:k-1}), P(C_i^1 | Z^{1:k}), \text{ and } P(C_i^1 | Z^{1:k-1}).$ At time k, event $\widetilde{Z}^k =$ \tilde{z}^k is perceived by robots. The posterior probability $P(C_i | \mathcal{Z}^{1:k})$ over the grid needs to be updated. According to Ref. [17] this is actually a nested multivariate Bayesian process. As more

Research Robotics—Article

RSS readings enter the system over time, $P(C_i | \mathcal{Z}^{1:k})$ converges until $P(C_i | \mathcal{Z}^{1:k}) > p_t$, which means that the searching condition in Section 3 is satisfied.

4.2 Decentralized SPOG (D-SPOG)

In the decentralized system, each robot has to maintain its own local SPOG by accumulating RSS readings internally and exchanging information with other robots whenever other robots move into its communication range. However, the centralized SPOG in Ref. [17] depends on the strict order of complete observation set $\tilde{Z}^{1:k}$. Robots cannot arbitrarily use their partial receptions to generate a local SPOG. Furthermore, robots cannot keep their readings forever for future information exchange due to limited onboard memory space.

Before we address this problem, let us take a close look at the decentralized system. There are three types of discrete events in the decentralized system: *detection events*, referring to moments when a transmission is detected by robots; *rendezvous events*, describing moments when a robot moves into another robot's communication range; and *planning events*, describing moments when a robot starts a new path planning. Recall that *k* is the time index variable for the detection event. Denote *j* and *k* as the rendezvous event and the planning event, respectively. Define $t_k^{j:k}$ to describe the three events in the continuous time domain, as a convention in this paper. To reduce cluttering, we may also use a reduced version such as t^k and t^j for the corresponding event time. t_k indicates the beginning of the *k*-th planning period.

An effective coordination plan should allow robots to exchange information among each other so that all robots have the same set of observations $Z^{1:k}$ at time $j, t^{j} \ge t^{k}$. This is the time at which all robots can update their SPOG up to time k. In such a way, the centralized SPOG can be decentralized and synchronized among all robots. The "delayed synchronization" concept was proposed as a checkpoint by Leung et al. [9]. Let us denote $Y(t^{k}, t^{j})$ as the checkpoint. Note that each checkpoint for a robot always has two time variables: It begins with an early detection event time and ends with a future rendezvous event time, because information is always generated by detection events and synchronized by rendezvous events.

Figure 1 shows an information flow graph to illustrate the checkpoint concept and how information is passed around the distributed robot pairs in D-SPOG. Note that robots have been paired up in this graph because it takes two robots to obtain a signal ratio for radio sources with unknown and variable transmission powers. We ignore the intrapair communication because a pair can always talk to each other according to planning. Following the arc arrows in vertical directions, we can see that both $Y(t_k^{j,k+2}, t_k^{j+2,k+3})$ and $Y(t_k^{j,k+2}, t_k^{j+3,k+4})$ are checkpoints.

To build a D-SPOG, the remaining question is how each robot stores and exchanges information. Say that $Y_i(t^{k-1}, t^{k-1, j-1})$ is the last checkpoint for robot *l*. After the update at t^{i-1} , D-SPOG for the robot *l* is synchronized up to t^{k-1} with the fictitious centralized SPOG according to the checkpoint property. Robot *l* only needs to store its own locations and RSS readings after t^{k-1} , which results in significant saving in memory. Due to the fact that robots without detection may

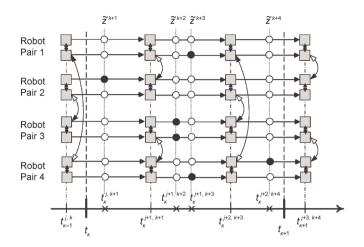


Figure 1. A sample information flow graph for four robot pairs. Gray rectangles represent robot rendezvous events. Arc arrows in the vertical direction indicate information exchange between robots in communication range. Black and white circles represent events for robots with and without detection of active radio transmissions, respectively.

not know the time of the radio transmission, each robot has to keep track of its trajectory in addition to RSS readings. Let $W_l^{k-1, t}$ be the measurement set internally generated by robot l between t^{k-1} and current time $t, t > t^{k-1}$:

$$W_l^{k-1, t} = \{X_l((t^{k-1}, t)), z_l((t^{k-1}, t))\}$$
(1)

where $x_l(\cdot)$ is the robot trajectory and $z_l(\cdot)$ is the RSS reading set for the duration. Similarly, we define $W_l^{k-1, j}$ and $W_l^{k-1, k}$ by replacing *t* with t^j and t^k , respectively.

Let us define the measurement set of robot *l* at rendezvous time t^{j} as $\Gamma_{l}^{k-1, j}$, which contains information from both its onboard sensors and other robots. To describe the moment right before robot *l* encounters another robot, we introduce a () notation. It is clear that $W_l^{k-1,j} \subseteq (\Gamma_l^{k-1,j})$. At t^j , robot l meets robot *p*, which has measurement set $(\Gamma_l^{k'-1,j})^-$ prior to the information exchange, where $t^{k'-1}$ is the detection event time of the last checkpoint that robot *p* has. Note that t^{k-1} and t^{k-1} are not necessarily the same. The two robots first compare the two times, because a newer time means a more recent D-SPOG. The other robot should synchronize its SPOG to the more recent one. After synchronizing their SPOGs, they need to synchronize the measurement set. Note that we have $(\Gamma_{l}^{k-1,j})^{-1}$ for robot *l* and $(\Gamma_p^{k'-l,j})^-$ for robot *p* before the synchronization. Without loss of generality, we assume $t^{k-1} \ge t^{k'-1}$, and the synchronization process is:

$$\Gamma_{l}^{k-1,j} = \Gamma_{p}^{k-1,j} = (\Gamma_{l}^{k-1,j})^{-} \cup (\Gamma_{p}^{k-1,j})^{-}$$
(2)

where $(\Gamma_p^{k-1,j})^- = (\Gamma_p^{k'-1,j})^- \setminus \Gamma_p^{k'-1,k-1}$ is obtained by discarding the measurement between $t^{k'-1}$ and t^{k-1} , a reduction in memory usage.

After the rendezvous event, each robot needs to search if a more recent checkpoint can be established. For robot *l*, it checks $\Gamma_l^{k-1,j}$ to see if the measurement set contains information from all other robots for detection events that happened after the (*k*-1)-th detection event by searching for the maximum δ , subject to $\delta \in \mathbb{Z} \cap [-1, \infty)$ and $t^{k+\delta} \leq t$,

$$\delta = \arg \max \delta[\prod_{p=1}^{m} (W_l^{k-1, k+\delta} \subset \Gamma_l^{k-1, j})]$$
(3)

Robotics—Article Research

where $(W_l^{k-l, k+\delta} \subset \Gamma_l^{k-l, j})$ is a logic operation that returns 0 if the relationship is not satisfied and 1 otherwise. Only the existence of a nonnegative solution indicates that a new checkpoint $Y_l(t^{k+\delta}, t^j)$ can be established and hence the D-SPOG can be updated. After the update, it is clear that D-SPOG is equivalent to the centralized SPOG update with a delay of $t - t^{k+\delta}$. We have the following lemma:

Lemma 1: To ensure proper update of D-SPOG at checkpoints, both the amount of information that every robot stores onboard and the amount of information exchange during the rendez-vous event between two robots are $O(n + m(t - t^{k-1}))$, where *t* is current time and t^{k-1} is the detection event time of the latest checkpoint.

Proof: Each robot has to store a D-SPOG that takes O(n) memory space. In the worst case scenario, $\Gamma_p^{k-1, t}$ may contain (m - 1) robots' trajectories and RSS reading sets from t^{k-1} to *t*. Since the trajectory storage using a fixed period and the mean number of transmissions is linear to the time duration, hence the overall amount of information stored on each robot is $O(n + m(t - t^{k-1}))$. Since both D-SPOG and their measurement sets need to be synchronized during the rendezvous of robots, the lemma holds.

However, if just one robot is geographically isolated from the others, which results in no communication to others, no checkpoint can be established. $t - t^{k-1}$ becomes unbounded and the robot may quickly run out of memory, which leads to failure. To address this problem, we propose a decentralized planning that guarantees periodic checkpoint existence.

5 Decentralized planning

The decentralized planning strategy needs to take checkpoint existence, communication range limit, synchronization, and searching time into consideration. We build the new planning strategy by decentralizing our existing ridge walking algorithm (RWA) in Refs. [17, 18].

5.1 A brief review of RWA and pairwise RWA (PRWA)

In SPOG or D-SPOG, $P(C_i|Z^{1:k})$ is the conditional probability that cell *i* contains a radio source. RWA plans a path

for a single robot by building on this spatial distribution of radio sources. We generate a level set L(p), $p \in (0, 1]$ by using a plane parallel to the ground plane to intersect the mountain-like distribution $P(C_i|Z^{1:k})$ at height p. The intersection generates L(p), which contains all cells with $P(C_i|Z^{1:k})$ above the plane. L(p) usually consists of several disconnected components. The irregular contours in Figure 2(a) are an example of L(0.1). For each component, we define its ridge as the longest line segment along its dominating direction [18]. We know each ridge has a very high probability of being close to a potential signal source. We generate a traveling salesperson problem (TSP) tour that contains all ridges. For off-ridge segments, the robot moves at its fastest speed. The solid red and dashed blue lines in Figure 2(a) represent on-ridge and off-ridge movements, respectively. For on-ridge segments, the robot spends the time proportional to the summation of posterior conditional probability $P(C_i|Z^{1:k})$ over the corresponding isolated level set on each ridge. This allows the robot to spend most of its time on ridges; then the intuition yields the RWA in Ref. [18]. RWA has shown superior convergence performance and scalability in searching for multiple signal sources.

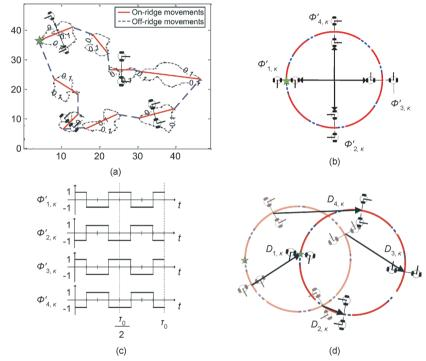


Figure 2. Sample results for decentralized planning using 4 robot pairs. (a) Sample robot trajectories of DPRWA, with the solid red and dashed blue lines represent the on-ridge and off-ridge movements, respectively; (b) an example of the intra-ring movements on the time ring; (c) changes of robot pair directions corresponding to the intra-ring movements; (d) sample interring movements using time ring space instead of Euclidean space.

PRWA extends RWA to plan trajectories for a team of robots to handle unknown and changing transmission power in Refs. [19, 20]. First, PRWA expands SPOG by developing a pairwise sensing model based on RSS ratios from robot pairs instead of assuming known absolute source transmission power. Second, PRWA coordinates robots in pairs by minimizing information entropy so that a robot pair can be viewed as a super-robot in planning. We will inherit the pairwise sensing model and coordinate robots in pairs in this decentralized version.

5.2 Decentralized PRWA (DPRWA)

Similar to RWA, DPRWA coordinates robot pairs to patrol on TSP tours that link all ridges. We generate a TSP tour in each planning period. In fact, each planning period is divided into two parts: short inter-ring movements for transition between TSP tours in adjacent planning periods, followed by long intra-ring movements for the time allocated for robots to patrol the TSP tour.

(1) Inter-ring and intra-ring movements: Let us begin with inter-ring move-

Research Robotics—Article

ments. Before the planning period starts, each robot pair computes the TSP tour. All robot pairs actually share the same TSP tour from the synchronized D-SPOG. Inter-ring movements allow robots to move from the current TSP tour to the next. Each robot has a pre-allocated beginning position on the TSP tour (detailed later as initial positions for intra-ring movements). Therefore, the amount of travel time for inter-ring movement can be predicted as soon as the TSP tour for the planning period is established. Define $D_{u,k}$ as the inter-ring travel time of the *u*-th robot pair. To synchronize the starting time of intra-ring movements of all robot pairs, every robot pair waits until all other robot pairs reach their initial positions. Define D_k^{max} as the maximum travel time: $D_k^{\max} = \operatorname{argmax}_u D_{u,k}$. For those robots that arrive early due to short traveling distance, they need to wait $w_{\mu}^{k} = D_{k}^{\max} - D_{\mu,k}$ before the synchronized intra-ring movements start. Synchronization will be detailed later in Section 5.2(3). To save time, robots move at their fastest speed to shorten inter-ring movement time.

Now let us introduce intra-ring movements. Since the TSP tour is a continuous loop, it can be mapped to a circular ring in time with its circumference being the time for a single pair of robots to traverse the entire TSP tour, which is defined as τ_0 . The mapping is one-to-one if we fix a point correspondence in the mapping. For example, the leftmost point (the smallest in lexicographic order) on the TSP tour corresponds to the 9 clock position on the time ring as the green stars shown in Figures 2(a) and 2(b). All robots share this mapping rule to synchronize their positions on the time ring. The introduction of the time ring can facilitate our planning. Under the time ring, the interring movements can also be simplified as shown in Figure 2(d).

As illustrated in Figure 2(b), each pair of robots are evenly distributed on the time ring. Define $\phi_{u,k}$ and $\phi'_{u,k}$ as the position and speed of the *u*-th robot pair on the time ring, respectively. Robots' speeds on the time ring are unitary based on the definition of the time ring. Odd and even pairs are initially assigned to move counterclockwise and clockwise on the time ring, which are represented as 1 and –1, respectively. Recall that there are *m* robots and hence *m*/2 pairs. We have

$$\phi_{u,k} = \frac{2\tau_0(u-1)}{m} \text{ and } \phi'_{u,k} = \begin{cases} 1 & \text{ if } u \text{ is odd,} \\ -1 & \text{ otherwise} \end{cases}$$
(4)

as the initial positions and speeds for robot pairs. Figure 2(b) illustrates the initial positions and directions (represented by the heading direction of each robot) of four robot pairs. When two robot pairs rendezvous on the time ring, they exchange information and then reverse their moving directions. Therefore, each robot pair oscillates on the time ring centered at its initial position as shown in Figure 2(c).

Define *T* as the time of the intra-ring movements. The robot pairs have to execute the intra-ring movements long enough to ensure the existence of the checkpoint.

Lemma 2: Each robot pair has at least one checkpoint if the intra-ring movement time *T* is

$$T = \begin{cases} \frac{\tau_0}{2} & \text{if } \frac{m}{2} \text{ is even,} \\ \frac{\tau_0}{2} + \frac{\tau_0}{m} & \text{otherwise} \end{cases}$$
(5)

Proof: Starting from its initial position, robot pair *u* meets its two neighbors u - 1 and u + 1 and returns to the initial position with a period of $2\tau_0/m$. The furthest point is a half circle away, $\tau_0/2$. The two rendezvous bring information from further both downstream (from u + 1 at the lower half circle) and upstream (from u - 1 at the upper half circle). Imagine the information is sent out from the furthest robot pair from both upstream and downstream directions. When the information reaches robot pair *u*, it contains information from all robot pairs. There are two cases: even and odd numbers of robot pairs. For the even case, due to the unitary speed, $\tau_0/2$ is the exact time when robot pair u gathers the information. Eq. (3) has a nonnegative solution and a new checkpoint is established. For the odd case, the proof is similar except that there needs to be an additional half period for meeting the additional pair.

Figure 1 illustrates the information flow and checkpoint existent for the four-robot-pair case in Figures 2(b) and 2(c) under the oscillating intra-ring movements.

(2) Memory usage and expected searching time: DPRWA ensures periodical checkpoint existence, which leads to guaranteed performance. To measure the algorithm performance, we employ two metrics: memory usage for each robot and the expected searching time for each radio source.

For the memory usage, following Lemma 2, we have

Theorem 1: DPRWA guarantees that D-SPOG has a time delay less than $D_k^{\text{max}} + T$ if comparing the D-SPOG to the centralized SPOG. To achieve that, each robot requires $O(n + m(D_k^{\text{max}} + T))$ memory space.

The expected searching time for a radio source has to depend on the source transmission rate. Assume a radio source *i* transmits signals according to a Poisson process with a rate of λ_i . In Ref. [16], we have introduced the expected searching time (EST) for a single-robot-single-target case. Let us extend this analysis to DPRWA. Denote T_s as the searching time. Similar to the EST analysis of RWA in Ref. [18], we tighten the convergence condition from the probability threshold p_t to the condition of signal saturation. Radio source *i* is considered to be found if the robot pairs hear the transmission within the distance d_a of the radio source. d_a is set to be small, such that if the transmission is heard, the probability threshold p_t must be reached. This defines a sensing circle with its center at the radio source *i* and a radius of d_a . Define τ_{IN} and τ_{OUT} as portions of the time when traveling within and outside distance d_a of radio source *i*, respectively. Hence

$$D_k^{\max} + T = \tau_{\rm IN} + \tau_{\rm OUT} \tag{6}$$

We have the following theorem:

Theorem 2: The expected searching time $E(T_s)$ of radio source *i* has the following upper bound:

$$E(T_s) \leq D_k^{\max} + \frac{\tau_0}{m} + \frac{1}{\lambda_i} + (D_k^{\max} + T)E\left(\frac{\mathrm{e}^{-\lambda_i \tau_{\mathrm{IN}}}}{1 - \mathrm{e}^{-\lambda_i \tau_{\mathrm{IN}}}}\right)$$

Proof: From Theorem 1 in Ref. [16], the expected searching time $E(T_s)$ of transient radio source *i* is

$$E(T_{s}) = E(D) + \frac{1}{\lambda_{i}} + E\left(\tau_{OUT} \frac{e^{-\lambda_{i}\tau_{IN}}}{1 - e^{-\lambda_{i}\tau_{IN}}}\right)$$
(7)

where *D* is the amount of time from the beginning of the search to the moment when the robot is within distance d_a of the radio source *i* for the first time. The theorem is built on the general case that the searching process can be modeled as a delayed alternative renewal reward process [22]. In our case, the renewal period starts at the first entry to the sensing circle by the robot team at each planning period. It is not exactly the same as the planning period but will share the same expected period length with the planning period. Since the search begins with the inter-ring movements in the first planning period, let us define probability event *B* as the event if the robot team meets the radio source during inter-ring movements. Therefore,

$$E(D) = E(D|B)P(B) + E(D|\bar{B})(1 - P(B))$$
(8)

Event *B* is a small probability event given the large searching field size. Hence $P(B) \ll 1 - P(B) \approx 1$. Since the point of the first entry to the sensing circle could be anywhere on the time ring, it is uniformly distributed on the time ring. Also, we have m/2 pairs of robots evenly distributed on the time ring,

$$E(D \mid B) = D_k^{\max} + \frac{1}{2} \frac{\tau_0}{m/2} = D_k^{\max} + \frac{\tau_0}{m} \ge E(D)$$
(9)

Since the search region is usually much larger than the sensing region $\tau_{IN} \ll D_k^{max} + T$, we have

$$E(\tau_{\rm OUT}) \approx D_k^{\rm max} + T \tag{10}$$

from Eq. (6). Since each renewal period is independent and identically distributed (i.i.d.), it allows us to apply Theorem 1 in Ref. [16]. Since $D_{max} + T$ is independent of τ_{IN} , plugging Eqs. (9) and (10) into Eq. (7), we have the result in Eq. (11).

Theorem 3: The expected searching time $E(T_s)$ of radio source *i* has the following upper bound, where v_{avg} is the average traveling speed of the robot and will be defined in detail later.

$$E(T_{s}) \leq \frac{2}{m} \left\{ \frac{\tau_{0}}{1 - \mathrm{e}^{-\lambda_{i}\tau_{0}}} + \frac{1}{\lambda_{i}} + \frac{4\sqrt{3}}{v_{\mathrm{avg}}} \left(\frac{1}{2} + E\left(\frac{\mathrm{e}^{-\lambda_{i}\tau_{\mathrm{IN}}}}{1 - \mathrm{e}^{-\lambda_{i}\tau_{\mathrm{IN}}}} \right) \right)$$
(11)

Remark 1: An important result given by Theorem 2 is the fact that $E(T_s)$ entries are not sensitive to the number of radio sources, which means excellent scalability.

(3) Algorithm: We summarize our DPRWA in Algorithm 1. The algorithm runs on each robot pair, which skips details of intra-pair coordination.

Synchronization: The algorithm runs at t_k , the beginning of planning period k. The algorithm relies on the D-SPOG at t_{k-1} , which is the synchronized belief function across all robots. Therefore, all robots will have the same TSP tour, which ensures their motions are synchronized given the same plan, accurate clocks from GPS, and the same mapping rule between the time ring and the Euclidean space.

Virtual ridges: One point that we have yet to explain is the virtual ridge mentioned in line 2 of Algorithm 1. Define s_{max} as the maximum number of ridges. If there are not enough ridges generated from the D-SPOG, we employ virtual ridges to ensure that there are s_{max} ridges. Virtual ridges are generated uniformly random in the searching region and also re-

Algorithm 1: DPRWA	
input : D-SPOG at t_{k-1}	
1 Apply the level set	O(n)
2 Compute ridges and merge them with pre-generated	l
virtual ridges $O(s_{max})$	
3 Compute the TSP tour from the merged ridge set	$O((s_{max}-1)!)$
// Inter Ring Movements	(max))
4 Compute $D_{u,k}$ and D_k^{\max}	O(1)
5 Move to initial positions	O(1)
6 Wait w_{μ}^{k}	$O(D_{\mu}^{\max})$
// Intra Ring Movements	K /
7 while $t \leq t_{\mu} + D_{\mu}^{\max} + T$ do	O(T)
8 Patrolling along the TSP tour	O(1)
9 if $\phi_{u,k}^{j,k} = \phi_{u-1,k}^{j,k}$ or $\phi_{u,k}^{j,k} = \phi_{u+1,k}^{j,k}$ then	
10 $\phi'_{j,k} = -\phi'_{j,k}$	O(1)
$\begin{array}{c c}10 \\ 11 \\ 11 \\ Update \Gamma_{u,k}^{j,k} \end{array} \qquad $	O(1)
12 end "","	
13 end	

freshed at every planning period. The introduction of virtual ridges can be simply viewed as a sampling approach to cover regions with low probabilities. The virtual ridge sets are synchronized in the same way as D-SPOG.

Sparse sensor fields: The DPWRA in Algorithm 1 forces all robots to share a single TSP tour. This is efficient when radio sources are relatively dense (i.e., the distances between disconnected components in the level set are less than the communication range). However, sharing a TSP tour might not be efficient when the radio source are sparsely distributed in the searching region, because robots have to waste considerable time on off-ridge movements running between radio sources.

Since the communication range is much larger than the sensing range, given that robots have more power and better antenna than radio sources, the sensing processes in D-SPOG are independent across distant groups, which allows us to partition D-SPOG spatially into disjoint distant groups. Each group is treated as a separated problem with no requirement to merge D-SPOG during the partition. We can regroup periodically should inter-group distances change. At the moment of regrouping, we can merge D-SPOG across groups. Robot pairs will be proportionally dispatched to different groups according to the total $P(C_i | Z^{1:k})$ of each group. We may have to merge some close groups when there is an insufficient number of robot pairs. For each group, we apply Algorithm 1.

6 Experiments

To validate the algorithm, we have implemented the algorithm and a simulation platform. The hardware-driven simulation builds on real robot and radio source parameters measured in physical experiments (Figure 3 (a)). The radio sources are XBee Pro with ZigBeeT radio frequency modules produced by Digi International Inc. We use the RSS readings from XBee Pro to drive the simulation experiments (Figure 3 (b)). We simulate iRobot Create in the process, which has a maximum speed of 40 cm·s⁻¹. The grid is a square with 50 × 50 cells. Each grid cell has a size of 50 × 50 cm². Each radio source generates radio transmission signals according to an i.i.d. Poisson process with a rate of λ = 0.05 packets per second. The

Research Robotics—Article

radio sources also dynamically vary their transmission power using one of 5 power settings in XBee Pro, which results in a varying sensing range from 1.67 m to 3.45 m. We set τ = 500 s in the simulation. We choose the probability convergence threshold as p_t = 0.9. During each trial, we randomly generate radio source locations in the grid.





We compare the DPRWA algorithm to two heuristics including a pairwise random walk and a pairwise patrol. In both heuristics, robots are paired just as DPRWA does. In the former, each pair is treated as a super robot to perform a random walk together. In the latter, robot pairs follow a linear formation with an equal inter-pair distance to be the maximum communication distance. Since global connectivity is maintained, it becomes centralized planning.

Figure 4 illustrates the simulation results by using memory usage and searching time as metrics while changing communication range, number of robots, and number of radio sources. Each data point is an average of 20 independent trials. There are 6 radio sources to be searched in Figures 4(a) and 4(b). In Figures 4(a) and 4(c), 8 robots are employed. The communication range is set to be 6 m in Figures 4(b) and 4(c). Since the pairwise patrol maintains global connectivity, it requires the least amount of memory for synchronization purpose. The pairwise random walk is the opposite because the time between checkpoints for robots can be very long. Our DPWRA requires more memory than that of the patrol but still much less than that of the random walk (Figure 4(a)). When it comes to the searching time, DPRWA is significantly faster than its counterparts (Figures 4(b) and 4(c)). The advantage is even greater when the number of robots is limited, which happens when the search is constrained by resources. Figure 4(b) also compares DPRWA with the centralized PRWA (CPRWA) in Refs. [19, 20]. It is surprising that DPRWA EST is about the same as CPRWA despite the advantage that CPRWA has in coordination and synchronization. Figure 4(c) further confirms Theorem 3: the EST of DPRWA is insensitive to the number of radio sources.

7 Conclusions

We developed a decentralized algorithm to coordinate a group of mobile robots to search for unknown and transient radio sources in an open field under mobility, communication range, and sensing constraints. We proposed a two-step approach: First we decentralized belief functions that robots use to track source locations using checkpointbased synchronization, and second we proposed a decentralized planning strategy to coordinate robots to ensure the existence of checkpoints and coordinated searching. We formally analyzed memory usage, data amount in communication, and searching time for the proposed algorithm. We implemented the proposed algorithm and compared it with two heuristics in a simulation based on real sensory data.

Acknowledgements

We would like to thank M. Hielsberg, J. Lee, C. Chou, H. Cheng, X. Wang, M. Treat, R. Liu and B. Chen for their inputs on this work and contributions to the Networked Robots Lab at Texas A&M University.

This work was supported in part by the National Science Foundation (IIS1318638 and IIS1426752), and by the Shenzhen Science and Technology Project (ZDS Y20120617113312191).

Compliance with ethics guidelines

Chang-Young Kim, Dezhen Song, Jingang Yi, and Xinyu Wu declare that they have no conflict of interest or fi-

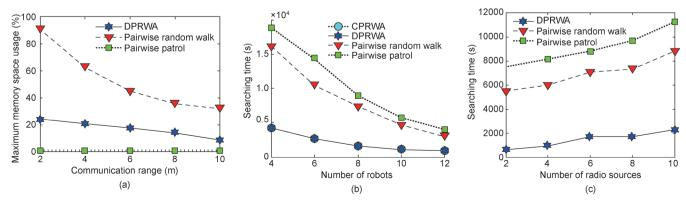


Figure 4. Experiment results when comparing the DPRWA, the pairwise random walk, and the pairwise fixed-route patrol. (a) The maximum memory space usage using number of detection events stored on-board; searching time comparison while changing: (b) number of robots, or (c) number of radio sources.

nancial conflicts to disclose.

References

- G. Mao, B. Fidan, B. Anderson. Wireless sensor network localization techniques. *Comput. Netw.*, 2007, 51(10): 2529–2553
- E. D. Nerurkar, S. I. Roumeliotis, A. Martinelli. Distributed maximum a posteriori estimation for multi-robot cooperative localization. In: *ICRA'09. IEEE International Conference on Robotics and Automation*, 2009: 1402–1409
- D. Koutsonikolas, S. Das, Y. Hu. Path planning of mobile landmarks for localization in wireless sensor networks. *Comput. Commun.*, 2007, 30(13): 2577-2592
- T. Sit, Z. Liu, M. Jr Ang, W. Seah. Multi-robot mobility enhanced hopcount based localization in ad hoc networks. *Robot. Auton. Syst.*, 2007, 55(3): 244–252
- B. C. Liu, K. H. Lin, J. C. Wu. Analysis of hyperbolic and circular positioning algorithms using stationary signal-strength-difference measurements in wireless communications. *IEEE Trans. Vehicular Technology*, 2006, 55(2): 499–509
- Y. Sun, J. Xiao, F. Cabrera-Mora. Robot localization and energy-efficient wireless communications by multiple antennas. In: *IEEE/RSJ International Conference on Intelligent Robots and Systems*. St. Louis: IEEE, 2009: 377–381
- M. Kim, N. Y. Chong. Direction sensing RFID reader for mobile robot navigation. *IEEE Trans. Autom. Sci. Eng.*, 2009, 6(1): 44–54
- F. H. Durrant-Whyte. Data fusion in sensor networks. In: IEEE International Conference on Video and Signal Based Surveillance, 2006: 39
- K. Y. K. Leung, T. D. Barfoot, H. Liu. Decentralized localization of sparsely-communicating robot networks: A centralized-equivalent approach. *IEEE Trans. on Robot.*, 2010, 26(1): 62–77
- E. D. Nerurkar, S. I. Roumeliotis. Asynchronous multi-centralized cooperative localization. In: *IEEE/RSJ International Conference on Intelligent Robots* and Systems (IROS), 2010: 4352–4359
- G. A. S. Pereira, A. K. Das, V. Kumar, M. F. M. Campos. Decentralized motion planning for multiple robots subject to sensing and communication

constraints. In: Proceedings of the Second MultiRobot Systems Workshop. Kluwer Academic Press, 2003: 267–278

- D. Bhadauria, O. Tekdas, V. Isler. Robotic data mules for collecting data over sparse sensor fields. J. Field Robot., 2011, 28(3): 388–404
- S. Martinez, F. Bullo, J. Cortes, E. Fazzoli. On synchronous robotic networks part I: Models, tasks, and complexity. *IEEE Trans. Automatic Control*, 2007, 52(12): 2199–2213
- S. Martinez, F. Bullo, J. Cortes, E. Fazzoli. On synchronous robotic networks part II: Time complexity of rendezvous and deployment algorithms. *IEEE Trans. Automatic Control*, 2007, 52(12): 2214–2226
- D. Song, C. Kim, J. Yi. Stochastic modeling of the expected time to search for an intermittent signal source under a limited sensing range. In: *Robotics: Science and Systems (RSS) Conference*, Zaragoza, 2010
- D. Song, C. Kim, J. Yi. On the time to search for an intermittent signal source under a limited sensing range. *IEEE Trans. Robot.*, 2011, 27(2): 313– 323
- D. Song, C. Kim, J. Yi. Monte Carlo simultaneous localization of multiple unknown transient radio sources using a mobile robot with a directional antenna. In: *IEEE International Conference on Robotics and Automation*. Kobe, 2009: 3154–3159
- D. Song, C. Kim, J. Yi. Simultaneous localization of multiple unknown and transient radio sources using a mobile robot. *IEEE Trans. Robot.*, 2012, 28(3): 668–680
- C. Kim, D. Song, Y. Xu, J. Yi. Localization of multiple unknown transient radio sources using multiple paired mobile robots with limited sensing ranges. In: *IEEE International Conference on Robotics and Automation (ICRA)*. Shanghai, 2011
- C. Kim, D. Song, Y. Xu, J. Yi, X. Wu. Cooperative search of multiple unknown transient radio sources using multiple paired mobile robots. *IEEE Trans. Robot.*, 2014, 30(5): 1161–1173
- C. Kim, D. Song, J. Yi. Decentralized searching of multiple unknown and transient radio sources. In: *IEEE International Conference on Robotics and Automation (ICRA)*. Karlsruhe, 2013: 927–932
- 22. S. M. Ross. Introduction to Probability Models. 9th ed. Academic Press, 2007