Engineering 29 (2023) 15-21

Contents lists available at ScienceDirect

Engineering

journal homepage: www.elsevier.com/locate/eng



Views & Comments

Large-Scale Underground Storage of Renewable Energy Coupled with Power-to-X: Challenges, Trends, and Potentials in China



Engineering

Yachen Xie^{a,b,f}, Jiashun Luo^{b,c,d}, Zhengmeng Hou^b, Gensheng Li^e, Jianhua Liu^a, Jianwei Tang^a, Liangchao Huang^{a,b,f}, Hans-Peter Beck^b, Chunhe Yang^g

^a Sino–German Research Institute of Carbon Neutralization and Green Development, Zhengzhou University, Zhengzhou 450000, China

^b Research Centre of Energy Storage Technologies, Clausthal University of Technology, Goslar 38640, Germany

^c Sino–German Energy Research Center, Sichuan University, Chengdu 610065, China

^d State Key Laboratory of Oil and Gas Reservoir Geology and Exploitation, Southwest Petroleum University, Chengdu 610500, China

^e State Key Laboratory of Petroleum Resources and Prospecting, China University of Petroleum, Beijing 102249, China

^fYunnan Key Laboratory of Sino-German Blue Mining and Utilization of Special Underground Space, Kunming 650093, China

^g State Key Laboratory of Geomechanics and Geotechnical Engineering, Institute of Rock and Soil Mechanics, Chinese Academy of Sciences, Wuhan 430071, China

1. Introduction

Promoting the green and low-carbon transition of energy systems and constructing a new renewable-dominated power system is essential to achieving carbon neutrality in China [1,2]. Furthermore, implementing electrification and hydrogenation strategies to address energy consumption is necessary for a successful energy transition. China's share of electricity in its total energy consumption is estimated to increase from 26% in 2021 to more than 70% by 2060. By 2060, the national total electricity consumption will triple, and the power supply capacity will reach approximately 3.0×10^{13} kW·h. Therefore, renewable energy plays a crucial role in China's new power system development. Wind and solar power accounted for 11.5% of China's total electricity production in 2021 (Fig. 1(a)) and are expected to reach 85% by 2060. At that time, wind and solar power will generate approximately 2.6×10^{13} kW h (approximately 25% will originate from energy storage coupled with power-to-X, of which more than 80% will be expected to be generated by large-scale underground energy storage (UES), accounting for 20% of total production). As one of the leading countries in renewable energy development, Germany's share of renewable energy power generation surpassed 50% in 2020 [3]. Benefitting from the well-organized German Power Future (from 15 min to 10 years), a smart energy system, and sufficient storage capacity, Germany's power system still operates reliably. According to estimates, Germany's electricity storage demand will be 4.5×10^{10} – 9.0×10^{10} kW h in 2030. In comparison, China's annual electricity consumption is approximately 11 times that of Germany's. As a result, the demand for reserved power in China will be 5.0×10^{11} – 1.0×10^{12} kW·h in 2030, and 6.0×10^{12} – 7.0×10^{12} 10¹² kW·h in 2060 (Table 1), corresponding to 70%–82% of the total electricity consumption of 8.5 \times 10¹² kW h in 2021. Therefore, massive demand is anticipated for the implementation of largescale (especially underground) energy storage technologies (Fig. 1(b)), which will play a vital role in China's future energy system.

Compared with aboveground energy storage technologies (e.g., batteries, flywheels, supercapacitors, compressed air, and pumped hydropower storage), UES technologies-especially the underground storage of renewable power-to-X (gas, liquid, and e-fuels) and pumped-storage hydropower in mines (PSHM)-are more favorable due to their large-capacity (> 10¹² kW·h) and long-term (several months) storage characteristics (Fig. 1(b)). In comparison with aboveground energy storage, UES is safe, efficient, and inexpensive, with the six key functions of peak regulation, frequency regulation, phase regulation, energy storage, backup systems, and black start [4]. Furthermore, UES can effectively reduce land requirements and ecosystem damage and benefit the agriculture and construction industries [5–7]. The synergistic effect is also crucial in coordinating UES with the rapid response and flexible deployment of aboveground energy storage technologies. To ensure the efficient and stable operation of energy systems in accomplishing carbon neutrality goals, there is an urgent need to rapidly develop large-scale (especially underground) energy storage technologies. In this study, we propose four insightful portfolios that can integrate renewable UES coupled with power-to-X. We then analyze their potential, challenges, and development trends. Finally, we provide corresponding suggestions as a reference for the development of China's large-scale energy storage technologies and its strategy of achieving a carbon peak and carbon neutrality.

2. Four modes of large-scale UES coupled with power-to-X

2.1. Pumped-storage hydropower in mines (power-to-potential energy)

PSHM uses the drifts and goafs of underground mines as multilevel water storage reservoirs. When the electricity supply exceeds the demand, water is pumped to the upper-level reservoirs, and excess power is converted into gravitational potential energy

https://doi.org/10.1016/j.eng.2023.04.014

^{2095-8099/© 2023} THE AUTHORS. Published by Elsevier LTD on behalf of Chinese Academy of Engineering and Higher Education Press Limited Company. This is an open access article under the CC BY-NC-ND license (http://creativecommons.org/licenses/by-nc-nd/4.0/).

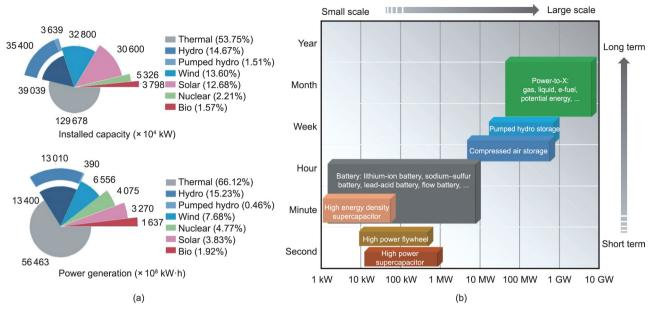


Fig. 1. (a) Electricity structure of China in 2021; (b) comparison of various energy storage technologies.

Table 1

Characteristics and potentialities of various energy storage technologies.

Туре	Energy storage technology		Main characteristics	Technology maturity	Potential (×10 ⁸ kW·h)	
					2030	2060
Aboveground	Pumped-storage hydropower		Fast response, high efficiency, long life and discharge time, and large scale	Mature	3 300	8 900
	Batteries, flywheels, supercapacitors, etc.		Fast response, high efficiency, and flexible deployment	Mostly mature	1 500	3 800
Underground	Pumped-storage hydropower in mines		Fast response, high efficiency, large scale, long life and discharge time, and minimal external influence	Pilot, but mostly mature	-	11 300– 13 500
	Salt cavern	Hydrogen (H ₂)	Long discharge time, large scale, and minimal external influence	Pilot abroad, but mostly mature	5 000	10 500
		Methanol and e-fuels		Mature abroad	5 800	12 100
	Geothermal	Shallow	Long heat-release time, large scale, and minimal external influence (climate)	Mostly mature	-	5 300- 21 000
		Deep		Pilot		2 700– 11 000
	Depleted hydrocarbon	Natural gas	Large scale and low cost	Mature	2 500- 4 000	11 100– 11 800
	reservoirs (DHRs)	Biomethanation	Large scale, low cost of underground methanation, renewable methane storage, carbon dioxide capture, utilization, and storage (CCUS), and carbon circular economy	Theoretical stage	_	32 900– 44 200
Total power demand/power storage demand	_	_	_	_	14 000- 15 000/ 5 000- 10 000	~300 000/ 60 000- 70 000
Total potential	_	_	-	_	_	98 600– 136 800

(GPE). When the demand is higher, water is released from the upper-level reservoirs stepwise to the lowest reservoir to generate electricity. Consequently, the GPE of water is reconverted into electrical energy and transmitted back to the grid (Fig. 2). Considering the substantial and widely distributed abandoned mines in China [8], PSHM has unique benefits, because it enables depleted mine reutilization, renewable energy development, and power storage. In addition, PSHM can achieve water storage, energy storage, power generation, water circulation, renewable energy development and utilization, and so forth. Moreover, it is characterized by a short response time (minutes and seconds) and a long work-

ing life (40–60 years), with high energy efficiency (up to 80%). Furthermore, PSHM helps reduce the extreme weather impacts triggered by climate change (i.e., drought, flood, etc.) and can help control surface subsidence and maintain an ecological balance [9,10].

Aboveground pumped storage technology is considered a mature technology. However, due to diverse and complex mining areas, high falls (up to more than 1000 m), multilevel and clustered reservoirs, limited operation space, and a lack of real-world operation experience, PSHM still presents several key technological challenges:

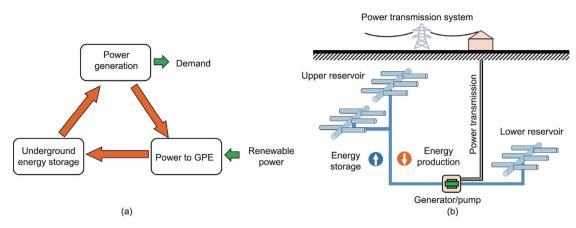


Fig. 2. Schematic diagram of mine pumped storage power generation system. (a) Workflow of underground pumped storage in mines; (b) schematic diagram of pumped storage in underground mines.

(1) Identifying the damage mechanism of the surrounding rock and the multi-physics coupled disaster mechanism (i.e., thermohydraulic-mechanical-chemical-biological fields, natural and man-made fracture fields, etc.) under alternating and thermal stress.

(2) Ensuring water loss and leakage control, the long-term operational stability and safety of the station, and real-time monitoring and remote intelligent warning systems.

(3) Retrofitting and reconstructing electromechanical facilities and the hydraulic structure to suit the restricted underground space.

(4) Conducting the multi-energy complementation, efficient coupling, and digital-intelligent management of PSHM, as well as geothermal parallel development and surface renewable energies (wind, solar, hydropower, etc.).

(5) Determining site selection and evaluation criteria and establishing an intelligent database containing ground and underground information based on a three-dimensional (3D) geographic information system (GIS).

(6) Performing a comprehensive quantitative analysis of the economics and developing an appropriate business model for and operation mechanism of PSHM.

As of the end of 2021, China had 36.4 GW of installed pumped storage capacity in operation, with an annual power generation of 3.9×10^{10} kW·h (Fig. 1(a)). According to a plan by the China National Energy Administration, pumped storage will generate more than 3.0×10^{11} kW h by 2030. Based on an assessment of China's resource endowment, pumped storage (excluding PSHM) will be able to reach an energy storage potential of 8.9×10^{11} kW h in 2060. China has numerous abandoned mines with considerable potential for development. According to previous studies, PSHM constructed only from abandoned coal mines (up to 2014) holds the potential to yields 7.3×10^9 kW·h [8]. In addition, the volume of available metal mines for PSHM is 1.2 \times $10^8~m^3$ in Yunnan Province alone, with a corresponding annual power generation capacity of 3.3 \times 10¹⁰ kW·h [11], while PSHM can produces 6.7×10^{10} kW·h in Henan Province [12]; moreover, China's total potential PSHM power generation capacity ranges from 1.1×10^{12} to 1.4×10^{12} kW/h, based on our approximate computational conversion. Construction of the first domestic semiunderground PSHM (where the upper reservoir is an open-pit quarry) and a multi-energy complementary PSHM project has been commenced at the Shidangshan copper mine in Jiangsu Province and Zibo in Shandong Province, with a planned installed capacity of 1.0×10^6 and 2.2×10^5 kW, respectively. Compared with that of conventional pumped-storage projects, the investment and construction period of the new semi-underground PSHM plant is only

half as long. Therefore, we suggest that small-scale mines (particularly metal mines) with stable geological structures and low technical difficulty should be employed to conduct an initial pilot study to gain experience and lay a foundation for the promotion and application of large-scale and standardized PSHM implementation.

2.2. UES in salt cavern (power-to-gas, power-to-liquid, and power-toe-fuel)

UES in salt caverns consists of a subsurface system of artificial caverns built in rock salt that can store energy in gaseous or liquid form (e.g., as hydrogen (H₂), natural gas, compressed air, or oil; Fig. 3). As a rock with ultra-low permeability (usually 1×10^{-22} – 1×10^{-19} m²), rock salt exhibits good creep performance, ultrahigh tightness, and self-healing capacity. In addition, rock salt is an optimum energy-storage medium, due to its high water solubility and ease of forming large-capacity cavities [13–15]. Conversely, as the most promising form of clean energy, with zero carbonemission characteristics [16,17], H₂ exhibits vast application capabilities. Hence, salt caverns are ideal for storing high-purity hydrogen.

Based on renewable power and underground hydrogen storage (UHS) in salt caverns, H_2 is not only a potential medium for largescale energy storage but also a bridge connecting electricity, heating/cooling, and transportation (i.e., sector coupling). H_2 can also serve as the material for fuel cells (which can be used in trucks, buses, long-distance cars, regional trains, aviation, and water

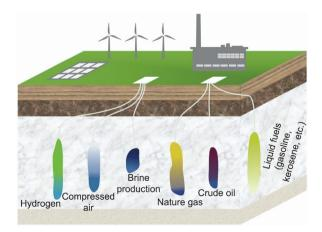


Fig. 3. Schematic diagram of multi-functional rock salt cavern storage.

transportation). In addition, it can be used as a fuel for distributed (oxygen-rich) power generation. Green power-to-gas (H₂, compressed air, methane, etc.), liquid (methanol, dimethyl ether, etc.), and e-fuel (gasoline, diesel, aviation kerosene, etc.) techniques enable safe and efficient renewable energy conversion, storage, and utilization. Simultaneously, it not only enables the complete carbon cycle between energy carriers and the natural environment, but can also store any renewable clean gaseous and liquid energy, helping to achieve the net-zero carbon target. At present, the technologies of UES salt caverns in Europe and the United States are approaching maturity, with approximately 60 years of operation experience for salt cavern oil and gas storage. The world's first salt cavern compressed air storage (CAS), in Huntorf plant, Germany, has stably operated since 1978; salt cavern hydrogen storage has been successful in Teesside, UK, and Clemens Dome, TX, USA, for nearly 30 years: and Germany is transforming 32 existing salt cavern natural gas storages into hydrogen storages in batches. Moreover, Jintan, China, has 15 years of practice operating a salt cavern for natural gas storage [13] and began a pilot project of a small salt cavern for CAS in September 2021.

The main challenges presented by UES salt cavern development involve the UHS salt cavern and include the following:

(1) H_2 is a highly reactive chemical element, owing to its low electronegativity and small atomic size. It combines readily with other elements to form compounds that cause metal corrosion, rubber failure, and cement degradation.

(2) With its high permeability and diffusion coefficients, H_2 is likely to deteriorate the mechanical properties of materials (e.g., hydrogen embrittlement). Consequently, UHS has rigorous requirements for leakage and seepage prevention, long-term operational stability and safety, real-time monitoring, remote warning systems, and pipe material performance.

(3) Owing to microorganism diversity in salt caverns, differences in biochemical reactions and interaction with H_2 require attention and study.

However, the capacity and potential of UHS salt caverns are substantial. For example, 269 underground rock salt structures in the North German Basin have a combined storage capacity of approximately 1.6×10^{12} kW·h for UHS. Similarly, Liu et al. [18] expect hydrogen storage of up to 3.7×10^{10} kW h to be possible using only 4.0×10^7 m³ of the salt caverns in Jiangsu Province, China, by 2050. Salt cavern volumes in China have reached 1.3×10^8 m³, with an annual increment of more than 5.0×10^6 m³. China has the potential for approximately $5.0\times10^{11}~\text{kW}{\cdot}\text{h}$ of hydrogen storage in 2030 and is expected to reach 1.1×10^{12} kW h by 2060. The prospects for methanol storage are more substantial, with an estimated 5.8 \times 10^{11} and 1.2 \times 10^{12} kW h by 2030 and 2060, respectively. At present, with the combination of renewable power-to-X, worldwide attention is being focused on UES salt caverns. Germany has already begun storing liquid e-fuels in salt caverns for industries that have high-density energy demand but cannot use electric and hydrogen fuels. UES salt cavern development is comparatively slower in China, and no hydrogen or liquid storage practice exists as yet. Consequently, research and pilot projects on strategic petroleum reserves-especially UHS salt caverns-should be conducted, demonstrated, standardized, and implemented in China.

2.3. Renewable enhanced geothermal system (REGS) integrating cogeneration and energy storage (power-to-heat)

By injecting a surplus green-power-heated exchange medium into a deep geothermal reservoir, the integrated cogeneration, energy storage, and REGS combines large-scale wind, solar energy conversion, and subsurface storage with two operational modes [19]: (1) **Energy production mode:** The heat-exchange medium (HEM; typically, water or supercritical carbon dioxide) in the thermal reservoir is naturally heated to the formation temperature (e.g., ≥ 160 °C in the North German Basin). Subsequently, the HEM is extracted to the surface in order to comprehensively utilize cogeneration and is then reinjected (at 50–60 °C) into the reservoir. This process can achieve multistep energy utilization (power–heat coproduction: cogeneration) and circulation of the HEM (i.e., to extract heat but not water).

(2) **Energy storage mode:** Renewable energy, such as surplus wind or solar energy, is applied to heat and pressurize the HEM in order to enhance the energy density. For example, the boiling point of pure water increases to about 350 °C under 16 MPa. After the ultra-high-temperature HEM is injected into the reservoir, the heat exchange is completed with the rock formation through a multi-stage hydraulic fracturing network to accomplish renewable energy storage and renewable geothermal reservoir utilization. The process of injecting an ultra-high-temperature medium into an underground (natural or artificial) heat-exchange system is conducive to cleaning both the production and injection wells and prolonging the life cycle of the geothermal system (Fig. 4). The integrated enhanced geothermal system (EGS) of cogeneration and energy storage is coupled with green power-to-heat technology, which stores renewable energy in the form of thermal energy, achieves a geothermal cascade, and recycles, and can consume renewable wind and solar energy efficiently and in a high proportion.

Efficient REGS operation depends on a sizeable heat-exchange surface (> 2 km \times 5 km) and a fracture network with high penetration. The main technological challenges are as follows:

(1) Developing ultra-large-area, multi-stage hydraulic volume fracturing technology and optimal fracturing design based on 3D multi-physics-coupled numerical simulations.

(2) Optimizing the hydraulic fracturing scheme to prevent or reduce induced earthquakes.

(3) Achieving subversive breakthroughs in deep-earth mid/lowtemperature geothermal power generation and improving energy efficiency and the input-output ratio.

(4) Achieving anti-corrosion, anti-scaling, anti-blocking pipes, and ensuring service life extension.

(5) Establishing resource exploration requirements and building site-selection standards.

Overall, after the technical and economic challenges have been overcome, REGSs have the potential to eliminate environmental and climatic burdens and achieve long-term stable operation [20]. A numerical simulation study based on Germany's GeneSys geothermal energy storage project demonstrated that an REGS substantially promotes renewable energy usage and storage, and extends the system lifetime. The results show that, at an injection rate of 144 L·s⁻¹ and a utilization rate of 90%, the annual earlystage power generation potential of the REGS reaches 49.14 GW·h, and the cumulative output within 30 years exceeds 1200 GW·h [19].

China's shallow geothermal energy, deep hydrothermal resources, and hot dry rock resources are remarkable, accounting for 7.9% of the world's reserves, with an annual availability of 3.1×10^{18} kW·h and an extensive renewable power consumption capacity [21]. According to calculations, the use of only 5%–15% of China's wind and solar power can realize geothermal heat storage of approximately 8.0×10^{11} – 3.2×10^{12} kW·h through power-to-heat technology by 2060. Of these storages, the shallow geothermal energy storage potential mainly used for heating/cooling is 5.3×10^{11} – 2.1×10^{12} kW·h, whereas the potential of a deep renewable geothermal system for cogeneration is 2.7×10^{11} – 1.1×10^{12} kW·h. In China, the type of geothermal energy usage has been developed, and the scale of development has

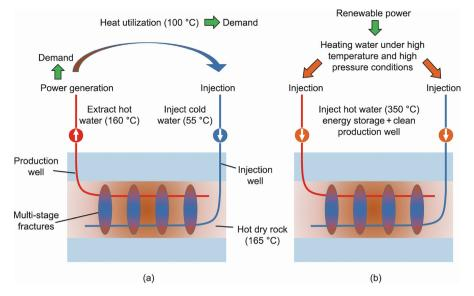


Fig. 4. Schematic diagram of an enhanced geothermal system (EGS) integrated with cogeneration and energy storage. (a) Energy production mode; (b) energy storage mode.

substantially increased in recent years. However, an effective combination and multi-energy complementation between geothermal and wind/photoelectric energy has not yet been achieved, and the degree of energy cascade and cyclic utilization remains low. Therefore, developing ground-source heat pump technology in China's heating/cooling areas and expanding pilot projects for the use of shallow geothermal heat is preferable. Cutting-edge investigations are required to mitigate the obstacles in engineering technology. In the next stage, it is desirable to conduct REGS pilot projects in Qinghai Province, western Sichuan, southern Xizang, and other regions in order to reduce operational costs and build a technological and economic basis for widespread promotion.

2.4. Utilizing depleted hydrocarbon reservoirs (DHRs) for gas storage (power-to-gas)

In China, DHRs capable of gas storage (i.e., impure hydrogen, natural gas, compressed air, and CO₂) are widely distributed and have considerable energy-storage potential [22,23]. In addition, future advancements in large-scale volume fracturing research and technology, combined with the copious tight hydrocarbon reservoirs in China, offer the potential for further expansion of DHRs [24,25]. The impure hydrogen stored in a DHR can be used for the surface/subsurface synthesis of methane (where manufactured natural gas is referred to as methanation). Similarly, in power-to-gas technology, DHR stores compressed air for direct or mixed natural gas power generation. Furthermore, as a significant aspect of carbon dioxide capture, utilization, and storage (CCUS), DHRs-particularly natural gas reservoirs-can be employed as natural biochemical reactors for methane synthesis (i.e., renewable natural gas). The production, flexible storage, and utilization of renewable natural gas can be achieved by injecting impure H₂ and proportional CO₂ into a DHR through induction and catalysis by means of microorganisms (i.e., methanogenic archaea) (Fig. 5). This UES mode effectively couples the zero (or negative)emission economic utilization of impure hydrogen, CO₂ recycling and sequestration, underground natural gas synthesis and storage, and parallel geothermal development, thus furthering the development of a low-carbon circular economy [4,26].

The complex interaction among H₂, microorganisms, and water strongly influences the UHS in depleted oil and gas reservoirs. Thus, the site-selection and evaluation criteria, microbial chemistry, thermo-mechanical-hydraulic coupling process simulations, and anti-leakage technology are complex. CAS in DHRs has not yet been globally piloted, because it involves a series of technical challenges, such as pressure control, reservoir management, and energy conversion efficiency improvement. Natural gas storage in DHR is relatively mature, and its development trend and application prospects in China are favorable. However, issues such as site selection, evaluation criteria, and database establishment must be addressed urgently. It is necessary to develop unified norms and standards for operational management and safety requirements. Underground biochemical mechanization technology is currently in the stages of mechanism research and small-scale field trials, even in Europe and the United States. Before large-scale industrial application, the following challenges still need to be addressed:

(1) Screening specific strains and achieving large-scale efficient and low-cost nurture.

(2) Developing dynamic tracking and monitoring systems for biochemical catalytic reaction processes.

(3) Understanding the unknown biochemical processes and influencing factors in actual reservoirs.

(4) Activating and controlling microbial populations in the reservoir environment and inhibiting competing organisms.

(5) Establishing method of improving energy conversion efficiency and site-selection and evaluation criteria.

(6) Overcoming uncertainty in economic benefits, operating mechanisms, and business models. It is necessary to conduct quantitative financial model assessment in field tests (Sichuan Province is suitable for such tests) to obtain an appropriate business strategy.

According to the recent plans of related companies, China's natural gas storage capacity by 2060 will reach a total working volume of 1.2×10^{11} m³, corresponding to 1.1×10^{12} – 1.2×10^{12} kW·h. According to preliminary estimates, China's large-scale UES will reach 4.8×10^{12} – 5.6×10^{12} kW·h (80% of the total power storage demand) by 2060. Regarding full capacity utilization to produce hydrogen and industrial byproduct hydrogen, the underground biochemical synthesis of methane with CO₂ and an energy storage

Engineering 29 (2023) 15-21

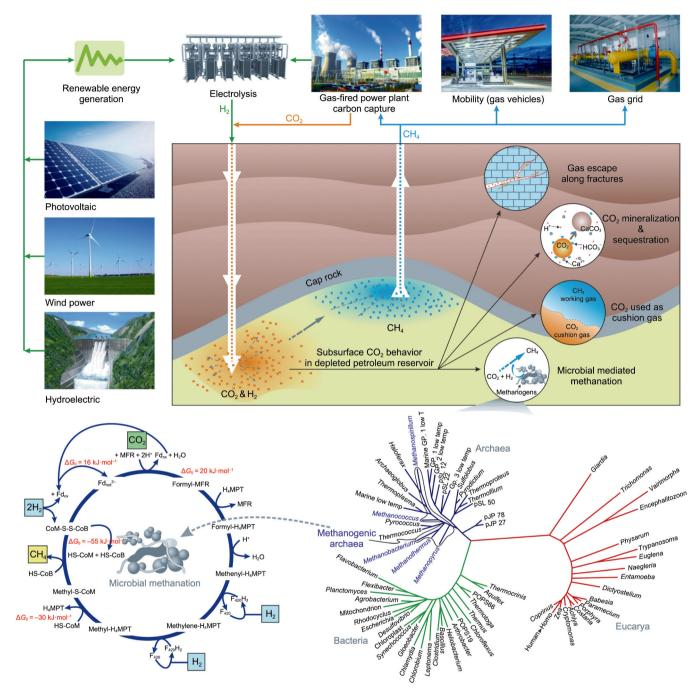


Fig. 5. A conceptual model of impure hydrogen-based underground biomethanation coupled with renewable natural gas production and storage. MFR: methanofuran; H₄MPT: tetrahydromethanopterin; CoM: coenzyme M; CoB; coenzyme B; Fd: ferredoxin; HS-CoM: sulfhydryl coenzyme M; HS-CoB: sulfhydryl coenzyme B; CoM-S-S-CoB: heterodisulfide coenzymes CoM and CoB; temp: temperature; Gp. 1, Gp. 2, Gp. 3, pSL 12, pSL 22, pSL 50, pJP 27, pJP 78, POPS66, and POPS19 represent gene sequence codes of uncultivated strains and unnamed strain types. Reproduced from Ref. [3] with permission.

of 3.3×10^{12} – 4.4×10^{12} kW·h can be achieved (energy efficiency: 68.6%–79.2%) [26]. Biomethanation offers unprecedented development opportunities and substantial potential as an important carbon-negative technology.

3. Outlook

Carbon neutrality can be achieved by developing renewable energy and key technologies, such as coupling power-to-X with large-scale UES (e.g., in mines, salt caverns, DHRs, and geothermal reservoirs). In this work, the operational differences, development pathways, technical feasibility, and economic viability of each energy system were well considered for the four UES modes.

Based on the analysis of the potentialities and challenges in each UES mode, the evaluation of each mode's development trend, and practical experience in Europe and the United States, combined with a consideration of China's status quo and carbon neutrality goal, the following suggestions are made:

(1) Conduct a nationwide survey of underground waste mines, establish a set of site-selection and evaluation criteria for PSHM, construct a feasibility and economic evaluation system, and promote PSHM demonstration projects. (2) Expand and improve the storage function of underground rock salt caverns, with a focus on promoting pilot work in gas storage (i.e., hydrogen, renewable natural gas, and compressed air, etc.) and accelerating the capacity building of rock salt caverns for liquid storage (e.g., oil, methanol).

(3) Promote shallow geothermal utilization in heating/cooling areas and combine heat pump technology to accomplish geothermal utilization for heating/cooling and energy storage. We encourage further studies on the application prospects and economics of REGS and the investigation of major control parameters and evaluation indicators to prepare for field testing.

(4) Investigate key technologies for hydrogen storage and compressed air in DHRs and propose pilot projects. Develop the use of depleted oil and gas reservoirs to store natural gas, and optimize site-selection and assessment criteria in order to develop a standard operating procedure. In addition, conduct in-depth field studies of depleted oil and gas reservoirs as natural biochemical reactors for methane synthesis.

(5) In combination with the authors' investigation and research, appropriately implement pilot work on UES in all localities. For example, in the copper mining area of the Dahongshan iron mine, Yunnan Province, a pilot study of PSHM coupled with direct hydropower generation in rainy seasons can be performed in dry seasons; in Pingdingshan of Henan Province and Anning of Yunnan Province, feasibility studies on UHS in rock salt caverns can be undertaken; a pilot study of depleted oil and gas reservoirs as natural biochemical reactors for methane synthesis can be organized in Sichuan Basin; and a pre-pilot REGS study can be launched in Qinghai Province.

Although some successful cases of the large-scale underground storage of renewable energy coupled with power-to-X exist, these are limited to hydrogen and CAS in rock salt caverns, and the energy efficiency and economic benefits can be improved. The government should support basic research in the relevant scientific fields and accelerate experimental exploration and technology reserves. The industrial standardization and application of largescale UES technologies should be implemented as soon as possible in order to achieve China's dual-carbon target.

Acknowledgments

We thank Prof. Jiongtian Liu and Prof. Li'an Hou for their thoughtful and constructive suggestions. This study was funded by the Henan Institute for Chinese Development Strategy of Engineering and Technology (2022HENZDA02), the Science and Technology Department of Sichuan Province (2021YFH0010), and the High-End Foreign Experts Program of the Yunnan Revitalization Talents Support Plan of Yunnan Province.

References

- Dai H, Su Y, Kuang L, Liu J, Gu D, Zou C. Contemplation on China's energydevelopment strategies and initiatives in the context of its carbon neutrality goal. Engineering 2021;7(12):1684–7.
- [2] Xie Y, Qi J, Zhang R, Jiao X, Shirkey G, Ren S. Toward a carbon-neutral state: a carbon-energy-water nexus perspective of China's coal power industry. Energies 2022;15(12):4466.

- [3] Hou ZM, Xiong Y, Luo JS, Fang YL, Haris M, Chen QJ, et al. International experience of carbon neutrality and prospects of key technologies: lessons for China. Pet Sci 2023;20(2):893–909.
- [4] Hou Z, Luo J, Xie Y, Wu L, Huang L, Xiong Y. Carbon circular utilization and partially geological sequestration: potentialities, challenges, and trends. Energies 2022;16(1):324.
- [5] Sundar S, Mishra AK, Shukla JB. Effects of mitigation options on the control of methane emissions caused by rice paddies and livestock populations to reduce global warming: a modeling study and comparison with environmental data. J Environ Inform 2022;38(2):106–15.
- [6] Menéndez J, Ordóñez A, Álvarez R, Loredo J. Energy from closed mines: underground energy storage and geothermal applications. Renew Sust Energ Rev 2019;108:498–512.
- [7] Marzouk M, Abdelbasset I, Al-Gahtani K. Evaluating building systems energy performance superiority and inferiority ranking. J Environ Inform 2021;38 (1):56–7.
- [8] Xie H, Hou Z, Gao F, Zhou L, Gao Y. A new technology of pumped-storage power in underground coal mine: principles, present situation and future. J China Coal Soc 2015;40(05):965–72. Chinese.
- [9] Xie Y, Hou Z, Liu H, Cao C, Qi J. The sustainability assessment of CO₂ capture, utilization and storage (CCUS) and the conversion of cropland to forestland program (CCFP) in the water–energy–food (WEF) framework towards China's carbon neutrality by 2060. Environ Earth Sci 2021;80(14):468.
- [10] Liang MS, Huang GH, Chen JP, Li YP. Energy-water-carbon nexus system planning: a case study of Yangtze River Delta urban agglomeration. China Appl Energy 2022;308:118144.
- [11] Lu K, Hou Z, Sun W, Zhang Y, Fang Y, Gao T. Potential evaluation and construction key technologies of pumped-storage power stations in mines of Yunnan Province. Adv Eng Sci 2022;54(1):136–44. Chinese.
- [12] Hou Z, Xiong Y, Liu J, Cao C, Fang Y, Zhang R, et al. Strategy, technical route and action plan towards carbon peak and carbon neutrality in Henan Province. Adv Eng Sci 2022;54(1):23–36. Chinese.
- [13] Yang C, Wang T, Li Y, Yang H, Li J, Qu D, et al. Feasibility analysis of using abandoned salt caverns for large-scale underground energy storage in China. Appl Energy 2015;137:467–81.
- [14] Hou Z. Mechanical and hydraulic behavior of rock salt in the excavation disturbed zone around underground facilities. Int J Roc Mech Min Sci 2003;40 (5):725–38.
- [15] Fang Y, Hou Z, Yue Y, Ren L, Chen Q, Liu J. A new concept of multifunctional salt cavern hydrogen storage applied to the integration of hydrogen energy industry. Adv Eng Sci 2022;54(1):128–35. Chinese.
- [16] Ling W, Li Q, Zhang K. Development strategy of hydrogen energy industry in China. Strategic Study CAE 2022;24(3):80–8. Chinese.
- [17] Yu H, Yi B. Hydrogen for energy storage and hydrogen production from electrolysis. Engineering 2018;20(3):58–65.
- [18] Liu W, Zhang Z, Chen J, Jiang D, Wu F, Fan J, et al. Feasibility evaluation of largescale underground hydrogen storage in bedded salt rocks of China: a case study in Jiangsu Province. Energy 2020;198:117348.
- [19] Haris M, Hou MZ, Feng W, Mehmood F, Saleem A. A regenerative Enhanced Geothermal System for heat and electricity production as well as energy storage. Renew Energ 2022;197:342–58.
- [20] Hou Y, Pang Z, Cheng Y, Kong Y, Wang J. The development and outlook of the deep aquifer thermal energy storage (deep-ATES). Earth Sci Front 2020;27 (1):17-24. Chinese.
- [21] Hou J, Cao M, Liu P. Development and utilization of geothermal energy in China: current practices and future strategies. Renew Energy 2018;125:401–12.
- [22] Hou Z, Xie H, Zhou H, Were P, Kolditz O. Unconventional gas resources in China. Environ Earth Sci 2015;73(10):5785–9.
- [23] Kolditz O, Xie H, Hou Z, Were P, Zhou H. Subsurface energy systems in China: production, storage and conversion. Environ Earth Sci 2015;73 (11):6727–32.
- [24] Xie Y, Hou MZ, Li C. Anisotropic characteristics of acoustic emission and the corresponding multifractal spectrum during progressive failure of shale under cyclic loading. Int J Rock Mech Min Sci 2023;165:105364.
- [25] Luo J, Hou Z, Feng G, Liao J, Haris M, Xiong Y. Effect of reservoir heterogeneity on CO₂ flooding in tight oil reservoirs. Energies 2022;15(9):3015.
- [26] Xiong Y, Hou Z, Xie H, Zhao J, Tan X, Luo J. Microbial-mediated CO₂ methanation and renewable natural gas storage in depleted petroleum reservoirs: a review of biogeochemical mechanism and perspective. Gondwana Res 2023;122:184–98.